Final Stat Pack for October Term 2018

Summary of the Term

Opinions By Sitting	2	Summary of the Term		
Circuit Scorecard	3-4	Total Merits Opinions Released	72	
Merits Cases By Vote Split	5	Total Marine C principal Marine a		
Term Index	6			0.0
Makeup of the Merits Docket	7	+ Signed merits opinions after oral argument		66
Total Opinion Authorship	8			
Total Opinions Over Time	9	+ Per Curiam merits opinions after oral argument		1
Opinions Authored By Each Justice	10			
Workload	11-12	+ Summary reversals		5
Summary Reversals	13			
Majority Opinion Authorship	14	Total Merits Opinions Expected	72	
Strength of the Majority	15			
Unanimity	16-17	+ Petitions granted and set for argument		72
Frequency in the Majority	18			
5-4 Cases	19-21	+ Summary reversals		5
Majority Opinion Distribution	22	·		
Justice Agreement	23-26	- Cases removed from argument calendar		2
Time Btwn. Oral Argument and Opinion	27			
Pace of Grants	28	- Cases dismissed after oral argument		1
Pace of Opinions	29			
Grants Per Conference	30	- Cases consolidated after oral argument		1
Opinions Per Week	31			
Oral Argument – Justices	32	- Cases restored to argument calendar for OT19		1
Oral Argument – Advocates	33-34			
Voting Alignment – All Cases	35-43	Cases Set for Argument During OT19	41	
Voting Alignment – 5-4 Cases	44-46			

^{*} You can find past Stat Packs here: https://www.scotusblog.com/reference/stat-pack/. A few matters regarding our methodology are worth mentioning at the outset. First, SCOTUSblog treats consolidated cases as a single case, as determined by the case with the lowest docket number (prior to the release of an opinion) or the case that is captioned with an opinion. To the extent that two cases are argued separately but later decided with only one opinion, we will remove one of the cases from this Stat Pack, except to include it in the Pace of Grants chart to maintain cross-conference comparisons. The most unusual way we manage these later-consolidated cases is to merge the oral-argument data for the two cases. We combine the questions asked by each justice in the separate oral argument proceedings into one "consolidated" session. Second, this Stat Pack frequently uses the term "merits opinions," "merits docket" or "merits cases." Those three terms are used interchangeably, and signify the set of cases decided "on the merits." Those cases include signed opinions after oral argument (the bulk of all merits cases), most per curiam opinions released after oral argument, summary reversals (cases decided with per curiam opinions without briefing or oral argument, often to reverse a lower court), and cases decided by an equally divided (4-4) court. Cases that are dismissed as improvidently granted are not included in our tally of merits cases.

Opinions By Sitting

						_ I										
Roberts	1		2		1		1		-			1		1	JGR	7
Thomas	1		1		1		2		1			1		1	CT	8
Ginsburg	1		1		1		1		-			1		1	RBG	6
Breyer	1		1		1		2		-			1		2	SGB	8
Alito	1		1		1		1		1			1		1	SAA	7
Sotomayor	-		1		1		1		1			1		2	SMS	7
Kagan	2		1		1		1		1			1		1	EK	8
Gorsuch	1		2		1		1		1			-		2	NMG	8
Kavanaugh	1		1		1		1		1			1		1	BMK	7
Per Curiam	-		1		-		-		-			-		-	Per Cur.	1
	October		Noven		Decemb		Janua	=	Februa			arch	_	oril	Decided	67
	Argued: 10 De	ecided: 9	Argued: 12	Decided: 12	Argued: 10 I	Decided: 9	Argued: 11 I	Decided: 11	Argued: 6 D	ecided: 6	Argued: 9	Decided: 8	Argued: 13	Decided: 12	Argued	70
	Weyerhaeuser	JGR	Schein	BMK	Apple	BMK	Merck	SGB	Return Mail	SMS	Bethune	RBG	Brunetti	EK		
	Mt. Lemmon	RBG	$Lamps\ Plus$	JGR	Nieves	JGR	Obduskey	SGB	${\it Mission Prd.}$	EK	Smith	SMS	Emulex*			
	Gundy	EK	Cougar Den	SGB	Nutraceutical	SMS	Herrera	SMS	Manhattan	BMK	Cochise	CT	Parker	CT		
	Madison	EK	Garza	SMS	Murphy*		Fourth Est.	RBG	Haymond	NMG	Flowers	BMK	Kaestner Tr.	SMS		
	Knick*		Frank	PC	Timbs	RBG	Hyatt	CT	Mont	СТ	PDR	SGB	Davis	NMG		
	New Prime	NMG	Jam	JGR	Dawson	NMG	Thacker	EK	Am. Legion	SAA	Dutra	SAA	McDonough	SMS		
	Stokeling	CT	Sturgeon	EK	Lorenzo	SGB	Rimini	BMK			Rucho	JGR	Food Mrkt.	NMG		
	Stitt	SGB	Va. Uranium	NMG	Biestek	EK	Home Depot	CT			Benisek*		$Fort\ Bend$	RBG		
	Preap	SAA	Bucklew	NMG	Helsinn	CT	Allina	NMG			Kisor	EK	Commerce	JGR		
	Air & Liquid	BMK	BNSFRail.	RBG	Gamble	SAA	Knick	SGB					Mitchell	SAA		
			Harrison	SAA			Tenn. Wine	SAA					Rehaif	SGB		
			Culbertson	CT									Quarles	BMK		
													Taggart	SGB		

^{*}After oral argument in Knick on October 3, 2018, the Supreme Court ordered new briefing and heard reargument on January 16, 2019. After oral argument in Emulex on April 15, 2019, the court dismissed Emulex as improvidently granted. The court decided Benisek together with Rucho on June 27, 2019. On June 27, 2019, the justices set Murphy for reargument in October Term 2019.

Circuit Scorecard

October 7	Гегт 2018						
	Number	Percent	Decided	Aff'd	Rev'd	Aff'd %	Rev'd %
CA1	2	3%	2	1	1	50%	50%
CA2	5	7%	5	2	3	40%	60%
CA3	3	4%	3	1	2	33.33%	66.67%
CA4	4	5%	4	2	2	50%	50%
CA5	4	5%	4	2	2	50%	50%
CA6	7	9%	7	4	3	57.14%	42.86%
CA7	1	1%	1	0	1	0%	100%
CA8	4	5%	4	1	3	25%	75%
CA9	14	19%	14	2	12	14.29%	85.71%
CA10	2	4%	2	1	1	50%	50%
CA11	7	9%	7	4	3	57.14%	42.86%
CA DC	3	4%	3	2	1	66.67%	33.33%
CA Fed	4	5%	4	2	2	50%	50%
State	11	15%	11	2	9	18%	82%
Dist. Court	3	4%	3	1	2	33.33%	66.67%
Original	0	0%	-	-	-	-	-
	74	100%	74	27	47	36.49%	63.51%

October 7	Гегт 2019	
	Number	Percent
CA1	1	2%
CA2	5	11%
CA3	3	7%
CA4	2	5%
CA5	4	9%
CA6	3	7%
CA7	0	0%
CA8	1	2%
CA9	4	9%
CA10	2	5%
CA11	6	14%
CA DC	2	5%
CA Fed	4	9%
State	7	16%
Dist. Court	-	-
Original	-	
	44	100%

^{*} For the circuit scorecards only, we treat certain consolidated cases as separate decisions rather than as one. For consolidated cases that stemmed from different lower court decisions, such as the cases consolidated as United States v. Stitt, we counted the cases separately on this table to most accurately reflect the Supreme Court's treatment of the precedents below. For cases that were consolidated in the court below, such as the two petitions from the U.S. Court of Appeals for the 4th Circuit in The American Legion v. American Humanist Association and Maryland-National Capital Park and Planning Commission v. AHA, we count the Supreme Court's decision only once. Throughout the rest of the Stat Pack consolidated cases are uniformly treated as a single case.

^{**} For purposes of the Circuit Scorecard, we include as "affirmances" merits opinions that let stand the lower-court opinion, such as Justice Ginsburg's opinion in *Virginia House of Delegates v. Bethune-Hill*, in which the court held that the appellants lacked standing and dismissed the appeal. Similarly, we include as "reversals" opinions that may in fact only vacate the lower-court decision and remand for further consideration, such as Justice Thomas' opinion in *Parker Drilling Management Services*, *Ltd. v. Newton*.

^{***} The circuit scorecard does not include Emulex v. Varjabedian, which was dismissed as improvidently granted. Carpenter v. Murphy is counted under the scorecard for October Term 2019.

Circuit Scorecard

This chart features affirmance and reversal rates for each circuit and each justice. The first number is the number of times a particular justice voted to affirm a decision of the court below and the second number is the number of times that justice voted to vacate or reverse the decision below.

	Roberts	Thomas	Ginsburg	Breyer	Alito	Sotomayor	Kagan	Gorsuch	Kavanaugh	Total Votes	Overall Decisions
CA1	1-1	1-1	1-1	1-1	1-1	1-1	1-1	2-0	0-1	9-8	1-1
CA2	1-4	2-3	3-2	3-2	1-4	3-2	4-1	1-4	0-4	18-26	2-3
CA3	1-2	0-3	2-1	2-1	0-3	2-1	2-1	0-3	1-2	10-17	1-2
CA4	0-4	2-2	3-1	1-3	0-4	3-1	2-2	1-3	1-3	13-23	2-2
CA5	1-3	1-3	2-2	2-2	1-3	2-2	2-2	2-2	1-2	14-21	2-2
CA6	4-3	3-4	3-4	3-4	4-3	2-5	3-4	1-6	4-3	27-36	4-3
CA7	0-1	0-1	1-0	0-1	0-1	1-0	0-1	0-1	0-1	2-7	0-1
CA8	1-3	2-2	1-3	1-3	1-3	1-3	0-4	2-2	1-3	10-26	1-3
CA9	1-13	2-12	6-8	5-9	1-13	6-8	4-10	2-12	1-12	28-97	2-12
CA10	2-0	2-0	1-1	1-1	2-0	1-1	1-1	1-1	2-0	13-5	1-1
CA11	3-4	5-2	2-5	4-3	5-2	3-4	3-4	3-4	4-3	32-31	4-3
CA DC	2-1	1-2	2-1	2-1	2-1	2-1	2-1	1-2	0-0	14-10	2-1
CA Fed	1-3	2-2	3-1	2-2	2-2	1-3	3-1	2-2	2-2	18-18	2-2
State	2-9	6-5	4-7	3-8	5-6	4-7	4-7	7-4	2-8	37-61	2-9
Dist. Court	0-3	1-2	3-0	2-1	0-3	3-0	3-0	1-2	0-3	13-14	1-2
Totals	20-54	30-44	37-37	32-42	25-49	35-39	34-40	26-48	19-47	258-400	27-47

Merits Cases By Vote Split

9-0 28 (39%)		8-1 5 (7%)			7-2 8 (11%	5)		6· 11 (1	-3 15%
Mt. Lemmon (8-0)	Jam (7-1	.)		j	BNSF Ra	ilway			Moore (PC)	
Weyerhaeuser (8-0)	Frank (P	PC)		j	Lorenzo (6-2)			Garza	
Stitt	Harrison	ı		j	Box (PC)				Air & Liquid	
Emmons (PC)	Mission .	Prd.		(Gamble				Biestek	
Hill (PC)	Allina (7	-1)		1	Am. Legic	on			Nieves	
Culbertson				j	Rehaif				Return Mail	
Schein					Flowers				Va. Uranium	
New Prime (8-0)				,	Tenn. Wi	ne			McDonough	
Helsinn									Dutra	
Timbs									Brunetti	
Dawson									Food Mrkt.	
Rizo (PC)								ı		
Nutraceutical				Past'	Terms					
Fourth Est.			9-0	8-1	7-2	6-3	5-4			
Rimini		0.00	4004	100/			222/			
Obduskey		OT10	46%	12%	15%	5%	20%			
Sturgeon		OT11	45%	11%	8%	17%	20%			
Thacker		OT12	49%	5%	9%	8%	29%			
Cochise										
Merck		OT13	66%	3%	10%	8%	14%			
Smith		OT14	41%	7%	12%	15%	26%			
Fort Bend		0.00	100/			-				
Taggart		OT15	48%	11%	20%	11%	5%			
Parker		OT16	59%	9%	17%	4%	10%			
Quarles		OT17	39%	8%	15%	10%	26%			
PDR		0111								
				00/	1.00/	100/				

20 (28%)	
Stokeling	
Madison~(5-3)	
Cougar Den	
Preap	
Bucklew	
$Lamps\ Plus$	
Hyatt	
Apple	
Herrera	
Home Depot	
Mont	
Bethune	
Manhattan	
Gundy (5-3)	
Knick	
Davis	
Haymond	
Rucho	
Commerce	
Mitchell	

5-4

13%

Avg.

Kaestner Tr.

Kisor

^{*} We treat cases with eight or fewer votes as if they were decided by the full court. For 8-0, 7-1 and 6-2 decisions, we simply assume that the nonparticipating justice would have joined the majority. In cases that are decided 5-3, we look at each case individually to decide whether it was more likely that the nonparticipating justice would join the majority or the dissent. Our assumption that nine justices voted in each case applies only to figures that treat each case as a whole, like the chart above, and not to figures that focus on the behavior of individual justices, like our Justice Agreement charts.

^{**} For cases that are decided by a 5-4 vote, we provide information about whether the majority was made up of the most common conservative bloc (Roberts, Thomas, Alito, Gorsuch and Kayanaugh), the most liberal bloc (Ginsburg, Breyer, Sotomayor and Kagan) along with any of the more conservative justices, or a more uncommon alignment. A conservative lineup is marked with a red square, a liberal lineup is marked with a blue square, and all others are marked with a yellow square.

^{***} For per curiam opinions, we assume that all justices who do not publicly dissent voted with the majority.

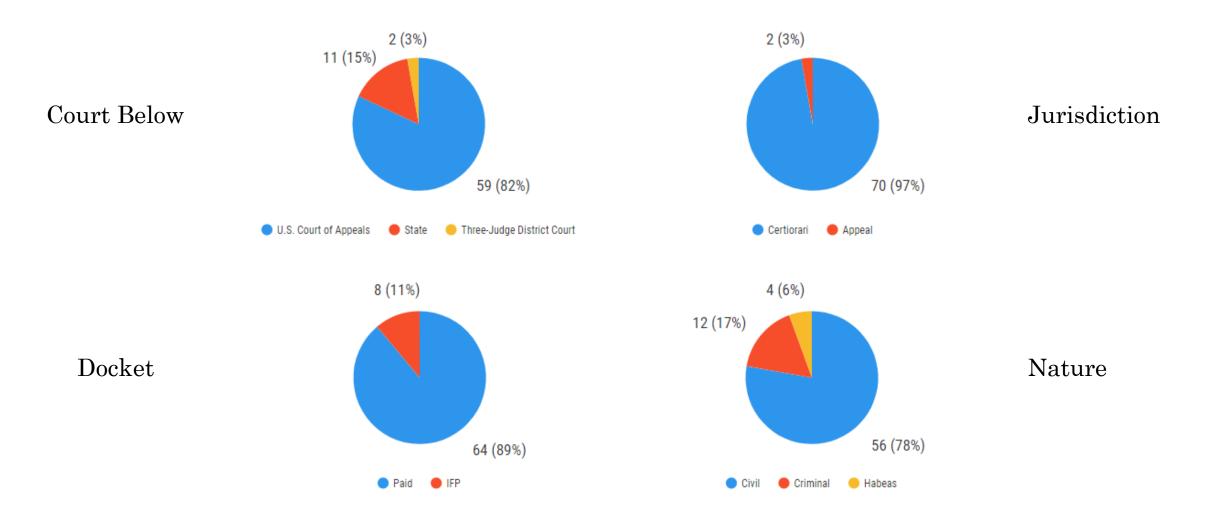
Term Index

This chart includes a summary of the cases for the term including (1) majority opinion author, (2) vote, (3) days between argument and opinion, (4) judgment, and (5) court below. For each sitting, the chart provides the number of majority opinions written by each justice and the average number of days between argument and opinion for that justice's majority opinions.

October									November									December								
1 Weyerhaeuser	JGR	8-0	57d	R	CA5	JGR	1	57d	Schein	BMK	9-0	71d	R	CA5	JGR	2	148d	Apple	BMK	5-4	168d	A	CA9	JGR	1	183d
2 Mt. Lemmon	RBG	8-0	36d	A	CA9	CT	1	98d	Lamps Plus	JGR	5-4	177d	R	CA9	CT	1	62d	Nieves	JGR	6-3	183d	R	CA9	CT	1	52d
3 $Gundy$	EK	5-3	261d	A	CA2	RBG	1	36d	Cougar Den	SGB	5-4	140d	A	ST	RBG	1	118d	Nutraceutical	SMS	9-0	91d	R	CA9	RBG	1	84d
4 Madison	EK	5-3	148d	\mathbf{R}	ST	SGB	1	62d	Garza	SMS	6-3	120d	R	ST	SGB	1	140d	Murphy					CA10	SGB	1	114d
5 Knick					CA3	SAA	1	160d	Frank	PC	8-1	140d	R	CA9	SAA	1		Timbs	RBG	9-0	84d	R	ST	SAA	1	194d
6 New Prime	NMG	8-0	104d	A	CA1	SMS	0		Jam	JGR	7-1	119d	R	CADC	SMS	1	120d	Dawson	NMG	9-0	79d	R	ST	SMS	1	91d
7 Stokeling	CT	5-4	98d	Α	CA11	EK	2	205d	Sturgeon	EK	9-0	141d	R	CA9	EK	1	141d	Lorenzo	SGB	6-2	114d	A	CADC	EK	1	118d
8 Stitt	SGB	9-0	62d	R	CA6	NMG	1	104d	Va. Uranium	NMG	6-3	224d	A	CA4		2	148d	Biestek	EK	6-3	118d	A	CA6	NMG	1	79d
9 Preap	SAA	5-4	160d	\mathbf{R}	CA9	BMK	1	160d	Bucklew	NMG	5-4	146d	A	CA8	BMK	1	71d	Helsinn	CT	9-0	52d	A	CAFC	BMK	1	168d
10 Air & Liquid	BMK	6-3	160d	Α	CA3	Tot.	9		BNSF Railway			118d	R	CA8	PC	1	140d	Gamble	SAA	7-2	194d	A	CA11	Tot.	9	
11						Expect	9		Harrison	SAA	8-1	139d	R	CA2		12								Expect	9	
12						Avg.		121d	Culbertson	CT			R	CA11	Expect									Avg.		120d
															Avg.		133d									
January									February						8-		1004	March								
1 Merck	SGB	9-0	133d	R	CA3	JGR	1	156d	Return Mail	SMS	6-3	110d	R	CAFC	JGR	0		Bethune	RBG	5-4	91d	A	USDC	JGR	1	93d
2 Obduskey	SGB				CA10	CT	2	129d	Mission Prd.	EK			R	CA1		1	97d	Smith	SMS	9-0	71d		CA6	CT	1	55d
3 Herrera	SMS			R		RBG	1	55d	Manhattan			112d		CA2		0	0.4	Cochise	CT	9-0	55d				1	91d
4 Fourth Est.	RBG	-		-		SGB	2	103d	Haymond			120d		CA10		0		Flowers	BMK		93d		ST	SGB	1	87d
5 Hyatt			124d	R		SAA	1	161d	Mont	CT			A	CA6		1	113d	PDR		9-0	87d		CA4	SAA	1	91d
6 Thacker	EK		105d		CA11	SMS	1	132d	Am. Legion			113d		CA4		1			SAA	6-3	91d		CA9	SMS	1	71d
7 Rimini	BMK				CA9	EK	1	105d	IIII. Degion	01111	· -	1100	10	OH		1	89d	Rucho	JGR	5-4	93d			EK	1	91d
8 Home Depot	CT		133d		CA4	NMG	1	139d								1		Kisor	EK	9-0	91d			NMG	0	ora
9 Allina	NMG				CADC	BMK	1	49d								1	112d	11,001	1317	3-0	Jiu	10	OHIC	BMK	1	93d
10 Knick	JGR				CA3	Tot.	11	400								6	1124							Tot.	8	Jou
11 Tenn. Wine			161d				11								Expect									Expect	8	
12 1enn. wine	DAA	1-4	101u	А	CAU	Avg.	11	110d							Avg.	U	107d							Avg.	O	84d
April						Avg.		110u	Summary Revers	o.l					Avg.		1074	Total						Avg.		04u
1 Brunetti	EK	6.2	70d	Λ	CAFC	JGR	1	65d	Emmons	PC	0.0	n/a	R	CA9				JGR	7	116d		Diamia	and often	argument	1	1
2 Emulex	EIZ	0-3	70u	A	CAPC CA9	CT	1	55d	Hill	PC		n/a	R	CA9				CT	8	85d				re argument		
3 Parker	СТ	0.0	55d	D	CA9	RBG	1	42d	Moore	PC		n/a	R	ST				RBG	6	71d				ter argument		
4 Kaestner Tr.	SMS			A		SGB	2	50d	Rizo	PC		n/a n/a	R	CA9				SGB	8	88d			dated ar ing next		1	
	NMG				CA5	SAA		65d	Box	PC		n/a n/a	R	CA9 CA7				SAA	7	132d		nenear	mg next	term	1	
							1		DOX	PC	1-2	n/a	К	CA1					7							
6 McDonough	SMS			ĸ	CA2	SMS	2	65d										SMS	0	93d						
7 Food Mrkt.	NMG			Α.	CA8	EK	1	70d										EK	8	128d						
8 Fort Bend	RBG				CA5	NMG	2	66d										NMG	-	118d						
9 Commerce	JGR				CA2	BMK	1	47d										BMK	7	100d						
10 Mitchell	SAA				ST	Tot.	12											PC	6							
11 Rehaif	SGB				CA11	-	12	FO 3										Cases disposed								
12 Quarles	BMK					Avg.		59d										Expected	72							
13 Taggart	SGB	9-0	40d	R	CA9													Percent Decided								
																		Average time	105d							

Makeup of the Merits Docket

The following charts depict different characteristics of the cases that were released with merits opinions. These charts include information about cases disposed of with signed opinions, summary reversals or affirmances by an equally divided court.

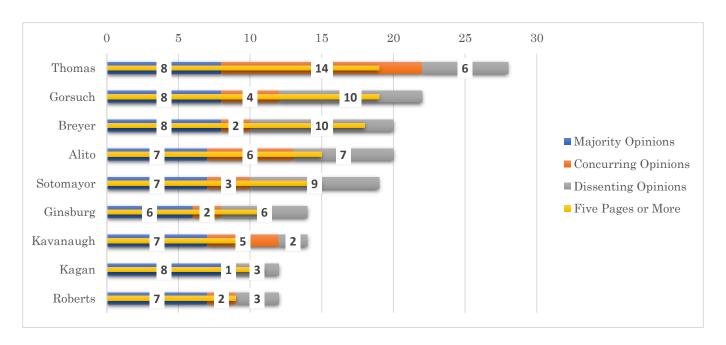


^{*} Technically, all paid and in forma pauperis cases have been on the same docket since 1971, with paid cases beginning each year with case number 1, and IFP cases beginning at number 5001. Original cases remain on a separate docket and follow a separate numbering convention. For more information on the dockets, see Eugene Gressman et al., "Supreme Court Practice" 55–56 (9th ed. 2007).

Total Opinion Authorship

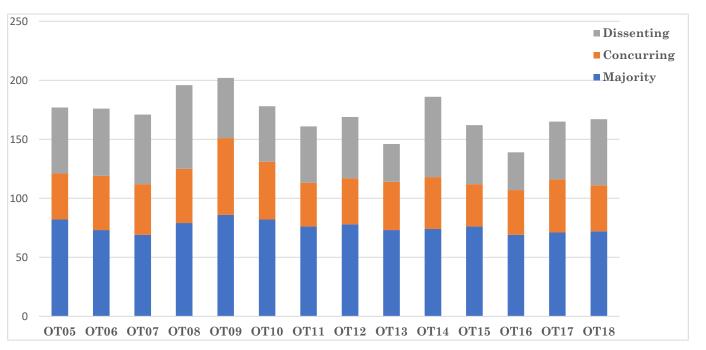
The number of opinions five pages or longer is included in parentheses and represented by the thicker bars in the chart below.

	Total Opinions	Majority Opinions	Concurring Opinions	Dissenting Opinions
Roberts	12 (9)	7 (7)	2(0)	3 (2)
Thomas	28 (19)	8 (8)	14 (7)	6 (4)
Ginsburg	14 (11)	6 (6)	2(1)	6 (4)
Breyer	20 (18)	8 (8)	2(0)	10 (10)
Alito	20 (15)	7 (7)	6 (2)	7 (6)
Sotomayor	19 (15)	7 (7)	3 (2)	9 (7)
Kagan	12 (11)	8 (8)	1 (0)	3 (3)
Gorsuch	22 (19)	8 (8)	4(3)	10 (8)
Kavanaugh	14 (9)	7 (7)	5(2)	2(2)
Per Curiam	6 (5)	6 (5)	- (-)	- (-)



Total Opinions Over Time

Term	Majority Opinions	Concurring Opinions	Dissenting Opinions	Total Opinions
OT05	82	39	56	177
OT06	73	46	57	176
OT07	69	43	59	171
OT08	79	46	71	196
OT09	86	65	51	202
OT10	82	49	47	178
OT11	76	37	48	161
OT12	78	39	52	169
OT13	73	41	32	146
OT14	74	44	68	186
OT15	76	36	50	162
OT16	69	38	32	139
OT17	71	45	49	165
OT18	72	39	56	167
Average (OT05-OT17)	76	44	52	171



Opinions Authored By Each Justice

		Roberts	Thomas	Ginsburg	Breyer	Alito	Sotomayor	Kagan	Gorsuch	Kavanaugh	PC	
	1	Weyerhaeuser	Culbertson	Mt. Lemmon	Stitt	Preap	Nutraceutical	Madison	New Prime	Schein	Emmons	
Majority	2	Jam	Stokeling	Timbs	Cougar Den	Harrison	Garza	Sturgeon	Dawson	Rimini	Hill	
Opinions	3	Lamps Plus	Helsinn	Fourth Est.	Obduskey	Gamble	Herrera	Biestek	Bucklew	Air & Liquid	Moore	
	4	Nieves	Hyatt	BNSF $Railway$	Lorenzo	$Am.\ Legion$	Smith	Thacker	Allina	Apple	Rizo	
	5	Knick	Cochise	$Fort\ Bend$	Merck	Dutra	Return Mail	$Mission\ Prd.$	Va. Uranium	Quarles	Frank	
	6	Rucho	Home Depot	Bethune	Taggart	Tenn. Wine	McDonough	Gundy	$Food\ Mrkt.$	Manhattan	Box	
	7	Commerce	Mont		PDR	Mitchell	Kaestner Tr.	Brunetti	Davis	Flowers		
	8		Parker		Rehaif			Kisor	Haymond			72
	9											
	10											[]
	11											[]
	12											
	13											
	14											
	15											
	1	Moore	Timbs	New Prime	Am. Legion	Merck	Obduskey	$Am.\ Legion$	Timbs	Preap		ļ !
Concurring Opinions	2	Kisor	Preap	Va. Uranium	Haymond	Gundy	Sturgeon		Cougar Den	Bucklew		ļ !
Opinions	3		Bucklew			Kaestner Tr.	$Mission\ Prd.$		Am. Legion	PDR		ļ !
	4		Lamps Plus			Flowers			Kisor	Am. Legion		ļ !
	5		Merck			Brunetti				Kisor		! !
	6		Nieves			Commerce						ļ !
	7		Box									!
	8		Quarles									39
	9		Gamble									!
	10		PDR									ļ !
	11		$Am.\ Legion$									
	12		Knick									ļ !
	13		Commerce									ļ !
	14		Mitchell									! !
	15											
	1	Cougar Den	Garza	Lamps Plus	Jam	Moore	Stokeling	Lamps Plus	BNSF $Railway$	Cougar Den		ļ ļ
Dissenting	2	Va. Uranium	Frank	Nieves	Preap	Madison	Biestek	Knick	Air & Liquid	Davis		ļ !
Opinions	3	Brunetti	Harrison	Box	Bucklew	Herrera	Bucklew	Rucho	Biestek			! !
•	4		Lorenzo	Gamble	Lamps Plus	Home Depot	Lamps Plus		Apple			! !
	5		McDonough	Am. Legion	Hyatt	Bethune	Nieves		$Mission\ Prd.$! !
	6	!	Flowers	Dutra	Allina	Rehaif	Mont		Nieves			
	7	!			Return Mail	Haymond	Manhattan		Gamble			
	8				Brunetti		Brunetti		Gundy			56
	9	!			Food Mrkt.		Mitchell		Tenn. Wine			
	10				Commerce				Mitchell			
	11	!										
	12	ļ.										
	13	ļ.										
	14	ļ.										
	15											
Total		12	28	14	20	20	19	12	22	14	6	167

Workload - Opinions Released Each Week

The chart below demonstrates how many opinions were released by each justice during each opinion week

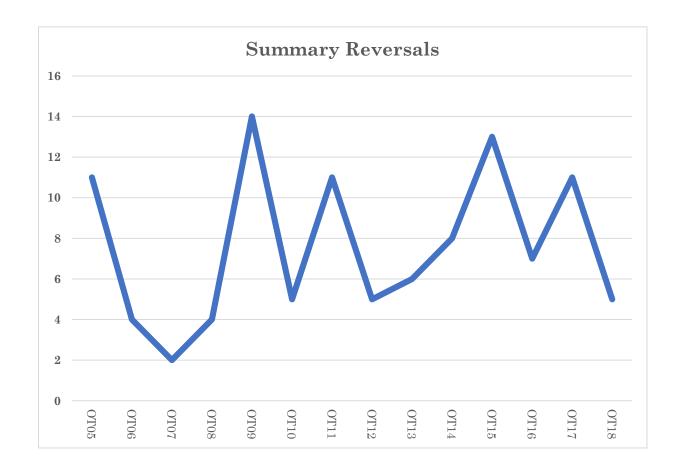
			ıne	cnai	t bei	ow a	emon	strat	es no	w ma	iny o	pinio	ns we	ere re	erease	ed by	eacn	just	ice ai	ırıng	eacn	opin	iion v	чеек.						
		O	ctob		No	vem	ber	De	cemb		Ja	anua		Fe	brua			Marcl			Apri			May			Ju	ıne		
		#1	#2	#3	#1		#3	#1	#2	#3	#1	#2	#3	#1	#2	#3	#1	#2	#3	#1	#2	#3	#1	#2	#3	#1	#2		#4	Total
	Majority							1							1						1				1			1	2	7
JGR	Concurring													1															1	2
Jan	Dissenting																1											1	1	3
	Total							1						1	1		1				1				1			2	4	12
	Majority										1	1	1										2		1	1	1			8
\mathbf{CT}	Concurring													1			1		1		1			1	2		1	4	2	14
	Dissenting														1		1	2										2		6
	Total										1	1	1	1	1		2	2	1		1		2	1	3	1	2	6	2	28
	35															0														6
	Majority					1						1		1		2										1		1		2
RBG	Concurring Dissenting											1									1				2			2	1	6
	Total					1						1		1		2					1				2	1			1	14
	Majority									1							2	1						1		1		2		8
	Concurring																											1	1	2
Sab	Dissenting														1		1		1		1		1			1	1		3	10
	Total									1					1		3	1	1		1		1	1		2	1	3	4	20
	Majority																1	1										2	3	7
CAA	Concurring																							1				3	2	6
SAA	Dissenting													1	1									1	1			2	1	7
	Total													1	1		1	1						2	1			7	6	20
	35 1 1														0															7
	Majority Concurring														2		1	1						1	1		1	2		3
SMS	Dissenting											1					1	1	2		1			1	1	1		1	2	9
	Total											1			2		1	1	2		1			2	2	1		3	2	19
																	_							=	_				_	
	Majority														1			1	1			1		1				1	2	8
H. 14	Concurring																											1		1
1112	Dissenting																				1							1	1	3
	Total														1			1	1		1	1		1				3	3	12
	Majority											1		1					1							1		1	3	8
NTN/C														1			1											1	1	4
NMG	Concurring Dissenting															1	1		1				1	1	1			2	2	10
	Total											1		2		1	2		2				1	1	1	1		4	6	22
	W																													
	Majority Concurring										1						1		1				1				1	2	1	7 5
BMK	Dissenting																1		1									2	1	5 2
	Total										1						3		1				1				1	4	2	14
	IUtai										1						U		1				1				1	4	4	14

Workload - Slip Pages Released Each Week

	I	0	ctob	er	No	vem	ber	De	cemb	oer	Ja	nua	ry	${ m F}\epsilon$	brua	ary	N	[arc]	h		Apri	1		May			Ju	ne		
		#1	#2	#3	#1	#2	#3	#1	#2	#3	#1	#2	#3	#1	#2	#3	#1	#2	#3	#1	#2	#3	#1	#2	#3	#1	#2	#3	#4	Total
	Majority							15							16						13				16			23	63	146
JGR	Concurring													1															2	3
JUL	Dissenting																10											9	2	21
	Total							15						1	16		10				13				16			32	67	170
	Majority										9	13	9										27		11	13	15			97
O/III	Concurring													13			6		2		2			6	24		2	29	19	103
\mathbf{CT}	Dissenting														18		3	20										45		86
	Total										9	13	9	13	18		9	20	2		2		27	6	35	13	17	74	19	286
	Mainita					7								0		9.0										11		12		0.7
	Majority Concurring					7						9		9		26										11		12		65 16
RBG	Dissenting											2									5				4			30	11	50
	Total					7						2		9		26					5				4	11		56	11	131
	10001													v							Ü				•			- 00		101
	Majority									9							32	13						17		11		18		100
SGB	Concurring																											3	3	6
SGD	Dissenting														17		17		18		9		13			18	8		36	136
	Total									9					17		49	13	18		9		13	17		29	8	21	39	242
	3r · · · ·																0.0	15										00	73	150
	Majority																26	17						C				62	73 22	178 29
SAA	Concurring Dissenting													3	13									19	26			31	25	117
	Total													3	13		26	17						25	26			100	120	324
	Total													0	10		20	11						20	20			100	120	024
	Majority														24									22	16		18	31		111
SMS	Concurring																3	12						2						17
SMP	Dissenting											19							8		3				14	14		20	37	115
	Total											19			24		3	12	8		3			24	30	14	18	20	37	243
	Majority														18			30	11			11		17				18	40	145
	Concurring														10			30	11			11		11				9	40	2
EK	Dissenting																				14							19	33	66
	Total														18			30	11		14	11		17				39	73	213
	Majority											15		8					31							17		17	60	148
NMG	Concurring													1			11											11	42	65
11110	Dissenting															9	9		9				11	2	9			58	16	123
	Total											15		9		9	20		40				11	2	9	17		86	118	337
	Majority										8					12	11						14				10	47		102
Dr err	Concurring																3		2									24	2	26
BMK	Dissenting																6												35	41
	Total										8					12	20		2				14				10	71	37	169

Summary Reversals

Term	Summary Reversals
OT05	11
OT06	4
OT07	2
OT08	4
OT09	14
OT10	5
OT11	11
OT12	5
OT13	6
OT14	8
OT15	13
OT16	7
OT17	11
OT18	5
Average (OT05- OT17)	8



Majority Opinion Authorship

Majority Opinions Authored

	Total	9-0	8-1	7-2	6-3	5-4	Average Majority
Roberts	7	1	1	-	1	4	6.1
Thomas	8	4	-	-	-	4	7
Ginsburg	6	4	-	1	-	1	8
Breyer	8	5	-	2	-	1	8
Alito	7	-	1	3	1	2	6.4
Sotomayor	7	3	-	-	3	1	7.1
Kagan	8	3	1	-	2	2	7.1
Gorsuch	8	2	1	-	2	3	6.6
Kavanaugh	7	3	-	1	1	2	7.1
	66	25	4	7	10	20	7.1

Authorship as a Percentage of Similar Opinions

	9-0	8-1	7-2	6-3	5-4
Roberts	4%	25%	-	10%	20%
Thomas	16%	-	-	-	20%
Ginsburg	16%	-	14%	-	5 %
Breyer	20%	-	29%	-	5%
Alito	-	25%	43%	10%	10%
Sotomayor	12%	-	-	30%	5%
Kagan	12%	25%	-	20%	10%
Gorsuch	8%	25%	-	20%	15%
Kavanaugh	12%	-	14%	10%	10%

Percentage of Majority Opinions Decided with Unanimous Judgment							
Ginsburg	66.67%						
Breyer	$\boldsymbol{62.5\%}$						
Thomas	50%						
Sotomayor	42.86%						
Kavanaugh	42.86%						
Kagan	37.5%						
Gorsuch	25%						
Roberts	14%						
Alito	0%						

Average Days Between Argument and Opinion								
Alito	132d							
Kagan	128d							
Gorsuch	118d							
Roberts	116d							
Kavanaugh	100d							
Sotomayor	93d							
Breyer	88d							
Thomas	85d							
Ginsburg	71d							

Strength of the Majority

Argument Sitting	Decided	9-0	8-1	7-2	6-3	5-4	Average Majority
October	9	4			1	4	6.89
November	12	3	3	1	2	3	7.08
December	9	4		2	2	1	7.44
January	10	5	1			4	7.27
February	5		1	1	1	2	6
March	8	4		1	1	2	7.38
April	12	5		1	3	3	7.08
Summary Reversal	5	3		1	1		8

Number of Opinions Per Case
2
3.67
2.44
1.9
3.17
2.29
2.25
2.33

Cases Affirmed by							
an Equally							
Divided	Court						
Term	Total						
OT05	0						
OT06	0						
OT07	2						
OT08	0						
ОТ09	0						
OT10	2						
OT11	0						
OT12	0						
OT13	0						
OT14	0						
OT15	4						
OT16	0						
OT17	1						
OT18	0						
Average (OT05- OT17)	0.7						

Term F	Recusals
Justice	Total
Kavanaugh	8

Solo Dissents									
Justice	Total (OT18)	Average* (OT05-OT17)							
Breyer	2	.28							
Thomas	2	2.1							
Gorsuch	1	.5							
Alito	-	.62							
Sotomayor	-	.89							
Kagan	-	0							
Roberts	-	0							
Kavanaugh	-	0							

^{*} Averages consider only the terms during which a justice served on the court. Chief Justice Roberts and Justice Kagan have never filed a lone dissenting vote.

Unanimity

To take a closer look at unanimity at the court, we created three distinct measures of unanimity. The measures of unanimity are defined as follows:

Measure #1: When all justices simply voted for the same judgment - i.e., whether to affirm or reverse the judgment below. This is the broadest measure of unanimity because it allows for justices to write separate opinions - and sometimes even conflicting ones - as long as each justice voted to affirm or reverse the decision below.

Measure #2: When all justices joined some part of the same majority opinion, but one or more justices (1) wrote separately to state an individual position or (2) did not join the majority opinion in full.

Measure #3: When all justices joined a single majority opinion in full, without any justices writing separate concurring opinions. This is the narrowest measure of unanimity because it requires that the justices agree in full and without any written reservations or additions.

	Divided	Justices Disagree On Whether To Affirm, Reverse, Or Vacate The Decision Below	44	61.11%
	Measure #1	All Justices Vote For the Same Judgment	28	38.89%
	Measure #2	All Justices Join the Majority Opinion	24	33.33%
	Measure #3	All Justices in Total Agreement	19	26.64%

^{*} Note that Measure #2 incorporates the cases captured in Measure #1, just as Measure #3 captures those cases included in Measures #1 and #2. For more information on our measures of unanimity, see Kedar S. Bhatia, A Few Notes On Unanimity, SCOTUSblog (July 10, 2014 10:40 AM), http://www.scotusblog.com/2014/07/a-few-notes-on-unanimity/.

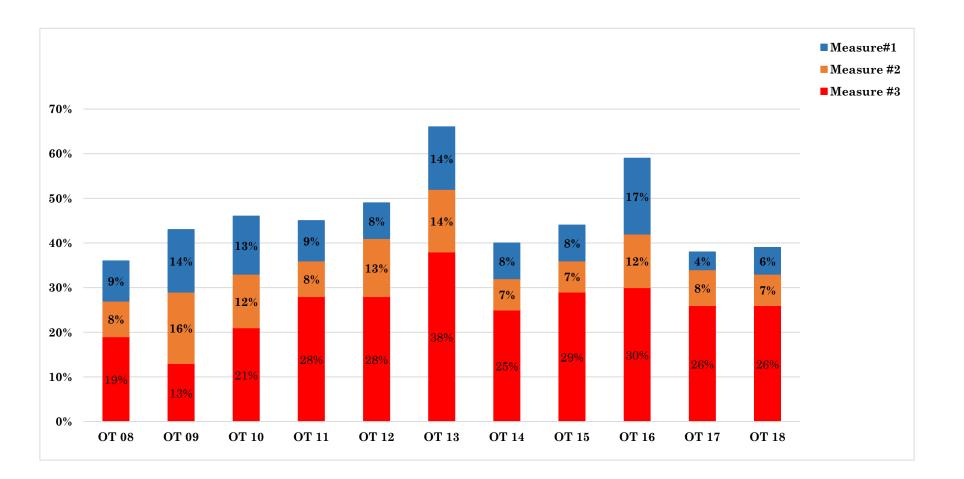
Unanimity

To take a closer look at unanimity at the court, we created three distinct measures of unanimity. The measures of unanimity are defined as follows:

Measure #1: When all justices simply voted for the same judgment – i.e., whether to affirm or reverse the judgment below. This is the broadest measure of unanimity because it allows for justices to write separate opinions – and sometimes even conflicting ones – as long as each justice voted to affirm or reverse the decision below.

Measure #2: When all justices joined some part of the same majority opinion, but one or more justices (1) wrote separately to state an individual position or (2) did not join the majority opinion in full.

Measure #3: When all justices joined a single majority opinion in full, without any justices writing separate concurring opinions. This is the narrowest measure of unanimity because it requires that the justices agree in full and without any written reservations or additions.



Frequency in the Majority

The following charts measure how frequently each justice has voted with the majority during October Term 2018. The charts include summary reversals but do not include cases that were dismissed.

All Cases											
Justice	Votes	Frequency	in Majority	OT17	OT16	OT15	OT14	OT13	OT12	OT11	
Roberts	72	61	85%	93%	93%	92%	80%	92%	86%	92%	
Thomas	72	53	74%	81%	82%	72%	61%	88%	79%	86%	
Ginsburg	72	55	76%	73%	85%	88%	86%	85%	79%	70%	
Breyer	72	56	78%	73%	90%	94%	92%	88%	83%	76%	
Alito	72	58	81%	79%	86%	84%	72%	88%	79%	83%	
Sotomayor	72	55	76%	68%	90%	83%	89%	82%	79%	80%	
Kagan	72	60	83%	74%	93%	95%	85%	92%	81%	82%	
Gorsuch	72	53	74%	85%	82%	-	-	-	-	-	
Kavanaugh	64	57	89%	-	-	-	-	-	-	-	

	Divided Cases											
Justice	Votes	Frequency	in Majority	OT17	OT16	OT15	OT14	OT13	OT12	OT11		
Roberts	44	33	75%	89%	83%	84%	66%	76%	73%	86%		
Thomas	44	25	57%	69%	57%	49%	34%	64%	60%	74%		
Ginsburg	44	27	61%	56%	63%	78%	77%	56%	60%	45%		
Breyer	44	28	64%	56%	77%	89%	86%	64%	67%	57%		
Alito	44	30	68%	67%	67%	70%	52%	63%	59%	69%		
Sotomayor	44	27	61%	49%	76%	68%	82%	46%	59%	64%		
Kagan	44	32	73%	59%	83%	91%	75%	75%	63%	67%		
Gorsuch	44	25	57%	75%	63%	-	-	-	-	-		
Kavanaugh	39	32	82%	-	-		-	-	-	-		

5-4 Cases

Alignment of the Majority										
Majority	20	Cases								
Roberts, Thomas, Alito, Gorsuch, Kavanaugh	7	Preap, Bucklew, Lamps Plus, Hyatt, Manhattan, Knick, Rucho								
Ginsburg, Breyer, Sotomayor, Kagan, Gorsuch	4	Cougar Den, Herrera, Davis, Haymond								
Roberts, Ginsburg, Breyer, Sotomayor, Kagan	2	Madison, Commerce								
Roberts, Thomas, Ginsburg, Alito, Kavanaugh	1	Mont								
Roberts, Thomas, Breyer, Alito, Kavanaugh	1	Mitchell								
Thomas, Ginsburg, Breyer, Sotomayor, Kagan	1	Home Depot								
Thomas, Ginsburg, Sotomayor, Kagan, Gorsuch	1	Bethune								
Thomas, Breyer, Alito, Gorsuch, Kavanaugh	1	Stokeling								
Ginsburg, Breyer, Alito, Sotomayor, Kagan	1	Gundy								
Ginsburg, Breyer, Sotomayor, Kagan, Kavanaugh	1	Apple								

Term	Number of 5-4 Opinions	Percentage of Total Opinions	Percentage of 5-4 Split Ideological *	Conservative Victory * (Percentage of Ideological)	Conservative Victory (Percentage of All 5-4)	Number of Different Alignments
OT05	11	12%	73%	53%	45%	7
OT06	24	33%	79%	68%	54%	6
OT07	12	17%	67%	50%	33%	6
OT08	23	29%	70%	69%	48%	7
OT09	16	19%	69%	73%	50%	7
OT10	16	20%	88%	71%	63%	4
OT11	15	20%	67%	50%	33%	7
OT12	23	29%	70%	63%	43%	7
OT13	10	14%	60%	67%	40%	7
OT14	19	26%	68%	38%	26%	7
OT15	4	5%	100%	25%	25%	2
OT16	7	10%	86%	33%	29%	3
OT17	19	26%	74%	100%	74%	5
OT18	20	28%	80%	44%	35%	10
Average	16	21%	75%	57%	43%	6

^{*} For the purposes of this chart, a "Conservative Victory" occurs whenever the majority consists of Chief Justice Roberts and Justices Thomas, Alito, Gorsuch and Kavanaugh. A "Liberal Victory" occurs whenever the majority consists of Justices Ginsburg, Breyer, Sotomayor, Kagan and one conservative. An ideological split occurs with either of these two types of victories.

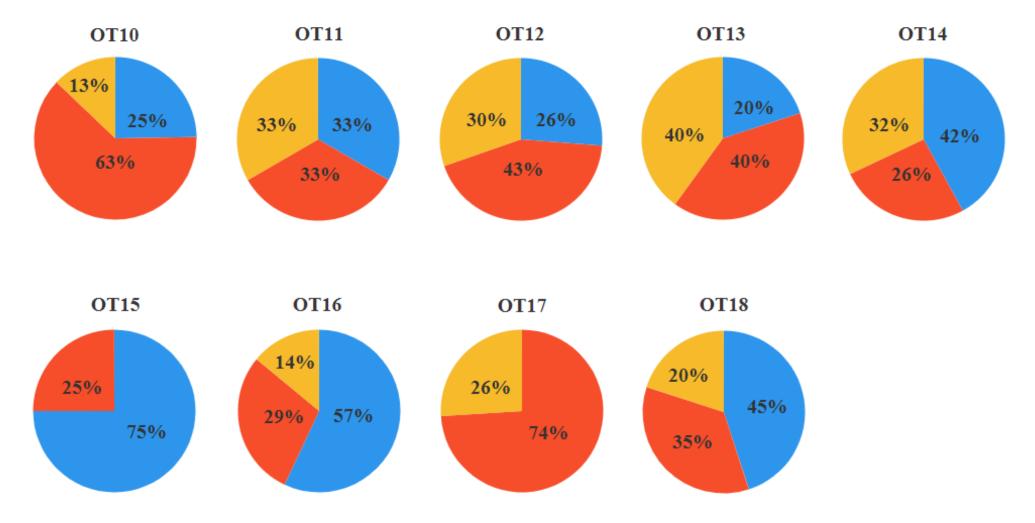
5-4 Cases

	Membership in a 5-4 Majority												
Justice	Cases Decided		aency in jority	OT17	OT16	OT15	OT14	OT13	OT12	OT11	OT10		
Gorsuch	20	13	65%	84%	67%	-	-	-	-	-	-		
Kavanaugh	18	11	61%	-	-	-	-	-	-	-	-		
Thomas	20	12	60%	79%	43%	25%	37%	50%	65%	67%	75%		
Roberts	20	11	55%	89%	29%	25%	53%	70%	61%	67%	63%		
Ginsburg	20	11	55%	26%	71%	75%	63%	40%	43%	33%	38%		
Alito	20	11	55%	79%	29%	25%	47%	60%	57%	60%	63%		
Breyer	20	11	50%	21%	71%	75%	74%	50%	48%	47%	31%		
Sotomayor	20	10	45%	21%	71%	75%	68%	30%	39%	47%	38%		
Kagan	20	10	45%	17%	71%	50%	53%	50%	43%	40%	38%		

	5-4 Majority Opinion Authorship *													
Justice	Cases Decided	Frequency in the Majority	Opinions	Frequency as Author	ОТ17	OT16	OT15	OT14	OT13	OT12	OT11	OT10		
Roberts	20	11	4	36%	12%	0%	0%	20%	14%	14%	10%	30%		
Thomas	20	12	4	33%	20%	33%	0%	0%	20%	13%	0%	33%		
Gorsuch	20	13	3	23%	31%	0%	-	-	-	-	-	-		
Kagan	20	10	2	20%	33%	20%	0%	10%	60%	10%	17%	0%		
Alito	20	11	2	18%	27%	0%	100%	33%	33%	46%	33%	0%		
Kavanaugh	18	11	2	18%	-	-	-	-	-	-	-	-		
Sotomayor	20	10	1	10%	0%	0%	0%	15%	0%	22%	29%	17%		
Ginsburg	20	11	1	9%	20%	20%	0%	25%	0%	10%	0%	33%		
Breyer	20	11	1	9%	25%	20%	33%	21%	0%	18%	43%	20%		

^{*} These percentages consider how often a justice writes the majority opinion when that justice is in the majority.

5-4 Cases



^{*}For OT10 through OT17, a victorious conservative majority (in red) includes Kennedy, Roberts, Scalia/Gorsuch, Thomas and Alito. A victorious liberal majority (in blue) includes Kennedy, Ginsburg, Breyer, Sotomayor and Kagan. Different majorities are marked in yellow.

^{**}For OT 18, a victorious conservative majority (in red) includes Roberts, Thomas, Alito, Gorsuch and Kavanaugh. A victorious liberal majority (in blue) includes Ginsburg, Breyer, Sotomayor, Kagan and one other justice. Different majorities are marked in yellow.

Majority Opinion Distribution

For each case decided with a merits opinion, the author of the majority opinion is selected by the most senior justice who votes with the majority. For example, in *Herrera v. Wyoming*, a 5-4 decision in which Justices Ginsburg, Breyer, Sotomayor, Kagan and Gorsuch voted in the majority, Justice Ginsburg (the most senior justice in the majority) assigned authorship duties to Justice Sotomayor (the author of the majority opinion). The tables below demonstrate how the five most senior justices on the court assigned majority opinions during OT18 when they had the chance. For unanimous cases we have showed only statistics for Chief Justice Roberts because he is always the most senior justice in the majority for unanimous opinions.

		Unanimous Cases											
	Roberts	Thomas	Ginsburg	Breyer	Alito	Sotomayor	Kagan	Gorsuch	Kavanaugh				
Roberts (25)	1	4	4	5	0	3	3	2	3				

	5-4 Cases											
	Roberts	Thomas	Ginsburg	Breyer	Alito	Sotomayor	Kagan	Gorsuch	Kavanaugh			
Roberts (11)	4	2	0	0	2		1	1	1			
	Thomas (3)	2	1	0	0	0	0	0	0			
		Ginsburg (6)	0	1	0	1	1	2	1			
			Breyer (0)	0	0	0	0	0	0			
				Alito (0)	0	0	0	0	0			

Justice Agreement - All Cases

		•		8-001					
	Thomas	Ginsburg	Breyer	Alito	Sotomayor	Kagan	Gorsuch	Kavanaugh	Total
	37 51%	39 54%	44 61%	58 81%	38 53%	45 63%	42 58%	50 78%	
Roberts	48 67%	45 63%	49 68%	61 85%	45 63%	50 69%	44 61%	57 89%	
	54 75%	46 64%	51 71%	63 88%	48 67%	51 71%	48 67%	59 92%	72
	18 25%	26 36%	21 29%	9 13%	24 33%	21 29%	24 33%	5 8%	
		28 39%	27 38%	42 58%	25 35%	33 46%	47 65%	37 58%	
	Thomas	32 44%	32 44%	56 78%	31 43%	38 53%	57 79%	46 72%	
		36 50%	37 51%	61 85%	36 50%	43 60%	58 81%	51 80%	72
		36 50%	35 49%	11 15%	36 50%	29 40%	14 19%	13 20%	
			53 74%	32 44%	58 81%	59 82%	34 47%	35 55%	
		Ginsburg	57 79%	37 51%	63 88%	62 86%	38 53%	36 56%	
			59 82%	41 57%	67 93%	63 88%	45 63%	40 63%	72
			13 18%	31 43%	5 7%	9 12%	27 37%	24 37%	
				39 54%	53 74%	58 81%	32 44%	41 64%	
			Breyer	42 58%	59 82%	61 85%	34 47%	42 66%	
				46 64%	61 85%	62 86%	39 54%	45 70%	72
				26 36%	11 15%	10 14%	33 46%	19 30%	
					31 43%	38 53%	44 61%	49 77%	
				Alito	36 50%	42 58%	51 71%	58 91%	
					41 57%	46 64%	53 74%	58 91%	72
					31 43%	26 36%	19 26%	6 9%	
						57 79%	32 44%	32 50%	
	Key				Sotomayor	62 86%	37 51%	35 55%	
	Fully Agree					63 88%	45 63%	41 64%	72
	Agree in Full or Pa	ırt				9 12%	27 37%	23 36%	
Agree in	Full, Part, or Judg	ment Only					39 54%	39 61%	
I	Disagree in Judgme	e nt				Kagan	41 57%	41 64%	
							47 65%	45 70%	72
							25 35%	19 30%	
								36 56%	
							Gorsuch	43 67%	
								45 70%	72
								19 30%	

Ζŧ

Justice Agreement – Divided Cases

				,					
	Thomas	Ginsburg	Breyer	Alito	Sotomayor	Kagan	Gorsuch	Kavanaugh	Total
	15 34%	16 36%	19 43%	32 73%	16 36%	20 45%	18 41%	28 72%	
Roberts	24 55%	18 41%	22 50%	35 80%	19 43%	23 52%	19 43%	34 87%	
	26 59%	18 41%	23 52%	35 80%	20 45%	23 52%	20 45%	34 87%	44
	18 41%	26 59%	21 48%	9 20%	24 55%	21 48%	24 55%	5 13%	
		7 16%	4 9%	20 45%	5 11%	10 23%	24 55%	17 44%	
	Thomas	7 16%	7 16%	31 70%	7 16%	13 30%	30 68%	24 62%	
		8 18%	9 20%	33 75%	8 18%	15 34%	30 68%	26 67%	44
		36 82%	35 80%	11 25%	36 82%	29 66%	14 32%	13 33%	
			27 61%	10 23%	33 75%	33 75%	12 27%	14 36%	
		Ginsburg	29 66%	12 27%	36 82%	34 77%	12 27%	14 36%	
			31 70%	13 30%	39 89%	35 80%	17 39%	15 38%	44
			13 30%	31 70%	5 11%	9 20%	27 61%	24 62%	
				15 34%	28 64%	30 68%	8 18%	19 49%	
			Breyer	17 39%	32 73%	33 75%	8 18%	20 51%	
				18 41%	33 75%	34 77%	11 25%	20 51%	44
				26 59%	11 25%	10 23%	33 75%	19 49%	
				`	10 23%	14 32%	20 45%	26 67%	
				Alito	12 27%	17 39%	24 55%	33 85%	
					13 30%	18 41%	25 57%	33 85%	44
					31 70%	26 59%	19 43%	6 15%	
						35 80%	17 39%	16 41%	
	Key				Sotomayor	32 73%	11 25%	13 33%	
	Fully Agree					35 80%	12 27%	14 36%	44
	Agree in Full or Pa	rt				9 20%	27 61%	23 59%	
Agree in	Full, Part, or Judg	ment Only					15 34%	17 44%	
I	Disagree in Judgme	ent				Kagan	15 34%	19 49%	
							19 43%	20 51%	44
							25 57%	19 49%	
								16 41%	
							Gorsuch	19 49%	
								20 51%	44
								19 49%	

Justice Agreement – 5-4 Cases

				8					
	Thomas	Ginsburg	Breyer	Alito	Sotomayor	Kagan	Gorsuch	Kavanaugh	Total
	8 40%	3 15%	3 15%	14 70%	2 10%	2 10%	9 45%	11 61%	
Roberts	14 70%	4 20%	4 20%	16 80%	3 15%	3 15%	10 50%	15 83%	
	15 75%	4 20%	4 20%	16 80%	3 15%	3 15%	10 50%	15 83%	20
	5 25%	16 80%	16 80%	4 20%	17 85%	17 85%	10 50%	3 17%	
		3 15%	2 10%	10 50%	2 10%	2 10%	10 50%	10 56%	
	Thomas	3 15%	2 10%	16 80%	2 10%	2 10%	13 65%	14 78%	
		3 15%	3 15%	17 85%	2 10%	2 10%	13 65%	15 83%	20
		17 85%	17 85%	3 15%	18 90%	18 90%	7 35%	3 17%	
			12 60%	1 5%	16 80%	17 85%	5 25%	2 11%	
		Ginsburg	14 70%	1 5%	18 90%	18 90%	5 25%	2 11%	
			16 80%	2 10%	18 90%	19 95%	7 35%	2 11%	20
			4 20%	18 90%	2 10%	1 5%	13 65%	16 89%	
				3 15%	14 70%	14 70%	4 20%	4 22%	
			Breyer	3 15%	16 80%	16 80%	4 20%	4 22%	
				4 20%	17 85%	17 85%	6 30%	4 22%	20
				16 80%	3 15%	3 15%	14 70%	14 78%	
					0 0%	0 0%	10 50%	13 72%	
				Alito	0 0%	0 0%	12 60%	17 94%	
					1 5%	1 5%	12 60%	17 94%	20
					19 95%	19 95%	8 40%	1 6%	
						18 90%	5 $25%$	1 6%	
	Key				Sotomayor	20 100%	5 $25%$	1 6%	
	Fully Agree					20 100%	7 35%	1 6%	20
	Agree in Full or Pa	rt				0 0%	13 65%	17 94%	
Agree in	n Full, Part, or Judg	ment Only					5 $25%$	1 6%	
	Disagree in Judgme	ent				Kagan	5 $25%$	1 6%	
							7 35%	1 6%	20
							13 65%	17 94%	
								7 39%	
							Gorsuch	10 56%	
								10 56%	20
								8 44%	

25

Justice Agreement – Highs and Lows

		Highest Agreeme	nt		Lowest Agreement	
	1	Ginsburg - Sotomayor	93.1%	1	Thomas - Ginsburg	50.0%
	2	Roberts - Kavanaugh	92.2%	2	Thomas - Sotomayor	50.0%
	3	Alito - Kavanaugh	90.6%	3	Thomas - Breyer	51.4%
	4	Roberts - Alito	87.5%	4	Breyer - Gorsuch	54.2%
All Cases	5	Ginsburg - Kagan	87.5%	5	Ginsburg - Alito	56.9%
All Cases	6	Sotomayor - Kagan	87.5%	6	Alito - Sotomayor	56.9%
	7	Breyer - Kagan	86.1%	7	Thomas - Kagan	59.7%
	8	Thomas - Alito	84.7%	8	Ginsburg - Gorsuch	62.5%
	9	Breyer - Sotomayor	84.7%	9	Ginsburg - Kavanaugh	62.5%
	10	Ginsburg - Breyer	81.9%	10	Sotomayor - Gorsuch	62.5%
	1	Ginsburg - Sotomayor	88.6%	1	Thomas - Ginsburg	18.2%
	2	Roberts - Kavanaugh	87.2%	2	Thomas - Sotomayor	18.2%
	3	Alito - Kavanaugh	84.6%	3	Thomas - Breyer	20.5%
	4	Roberts - Alito	79.5%	4	Breyer - Gorsuch	25.0%
Divided Cases	5	Ginsburg - Kagan	79.5%	5	Ginsburg - Alito	29.5%
Divided Cases	6	Sotomayor - Kagan	79.5%	6	Alito - Sotomayor	29.5%
	7	Breyer - Kagan	77.3%	7	Thomas - Kagan	34.1%
	8	Thomas - Alito	75.0%	8	Ginsburg - Kavanaugh	38.5%
	9	Breyer - Sotomayor	75.0%	9	Sotomayor - Gorsuch	38.6%
	10	Ginsburg - Breyer	70.5%	10	Ginsburg - Gorsuch	38.6%
	1	Sotomayor - Kagan	100.0%	1	Alito - Sotomayor	5.0%
	2	Ginsburg - Kagan	95.0%	2	Alito - Kagan	5.0%
	3	Alito - Kavanaugh	94.4%	3	Sotomayor - Kavanaugh	5.6%
	4	Ginsburg - Sotomayor	90.0%	4	Kagan - Kavanaugh	5.6%
5-4 Cases	5	Thomas - Alito	85.0%	5	Thomas - Sotomayor	10.0%
0-4 Cases	6	Breyer - Sotomayor	85.0%	6	Thomas - Kagan	10.0%
	7	Breyer - Kagan	85.0%	7	Ginsburg - Alito	10.0%
	8	Thomas - Kavanaugh	83.3%	8	Ginsburg - Kavanaugh	11.1%
	9	Roberts - Kavanaugh	83.3%	9	Roberts - Sotomayor	15.0%
	10	Ginsburg - Breyer	80.0%	10	Roberts - Kagan	15.0%

Time Between Oral Argument and Opinion

Argued	Avg.	Total	Remain		
October	121d	9	-		
November	133d	12	-		
December	120d	9	-		
January	110d	-			
February	107d	6	-		
March	84d	8	-		
April	59d	12	-		
Overall	105d	67	0		

Average	105d
Median	97d

Shortest	Mt. Lemmon	36d
Longest	Gundy	261d

Aver	ages
OT05	79d
OT06	96d
OT07	94d
OT08	94d
OT09	109d
OT10	106d
OT11	97d
OT12	95d
OT13	94d
OT14	95d
OT15	95d
OT16	92d
OT17	109d

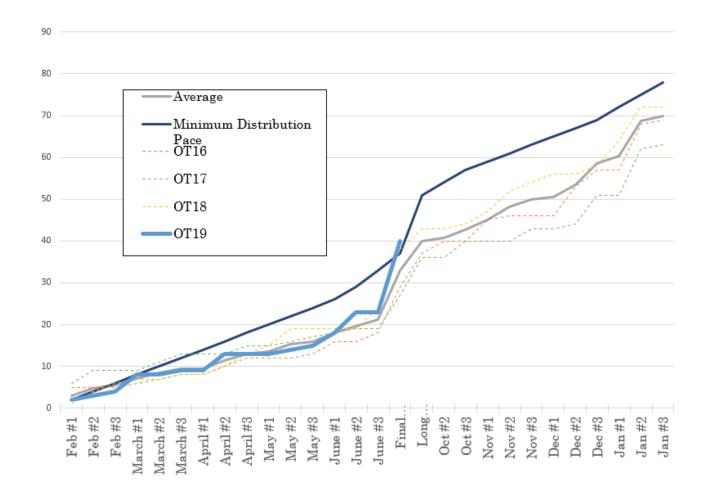
	Rank	Case	Days	Author	Vote	Argued	Decided
	1	Mt. Lemmon	36d	Ginsburg	8-0	October 1,2018	November 6,2018
	2	Taggart	40d	Breyer	9-0	April 24,2019	June 3,2019
	3	Fort Bend	42d	Ginsburg	9-0	April 22,2019	June 3,2019
	4	Quarles	47d	Kavanaugh	9-0	April 24,2019	June 10,2019
Shortest	5	Rimini Street	49d	Kavanaugh	9-0	January 14,2019	March 4,2019
Shortest	6	Helsinn	52d	Thomas	9-0	December 4,2018	January 25,2019
	7	Fourth Est.	55d	Ginsburg	9-0	January 8,2019	March 4,2019
	8	Cochise	55d	Thomas	9-0	March 19,2019	May 13,2019
	9	Parker	55d	Thomas	9-0	April 16,2019	June 10,2019
	10	Weyerhaeuser	57d	Roberts	8-0	October 1,2018	November 27,2018

	Rank	Case	Days	Author	Vote	Argued	Decided
	1	Gundy	261d	Kagan	5-3	October 2,2018	June 20,2019
	2	Va. Uranium	224d	Gorsuch	6-3	November 5,2018	June 17,2019
	3	Gamble	194d	Alito	7-2	December 5,2018	June 17,2019
	4	Nieves	183d	Roberts	6-3	November 26,2018	May 28,2019
Longest	5	$Lamps\ Plus$	177d	Roberts	5-4	October 29,2018	April 24,2019
	6	Apple	168d	Kavanaugh	5-4	November 26,2018	May 13,2019
	7	Tenn. Wine	161d	Alito	7-2	January 16,2019	June 26,2019
	8	Preap	160d	Alito	5-4	October 10,2018	March 19,2019
	9	Air & Liquid	160d	Kavanaugh	6-3	October 10,2018	March 19,2019
	10	Knick	156d	Roberts	5-4	January 16,2019	June 21,2019

	0-30 days	30-59	60-89	90-119	120-149	150-179	180-209	210-239	More than 240
OT15	1	17	16	19	5	3	6	0	0
OT16	0	16	21	11	6	5	2	1	0
OT17	1	8	18	12	10	5	4	1	1
OT18	0	11	16	17	13	6	2	1	1

Pace of Grants

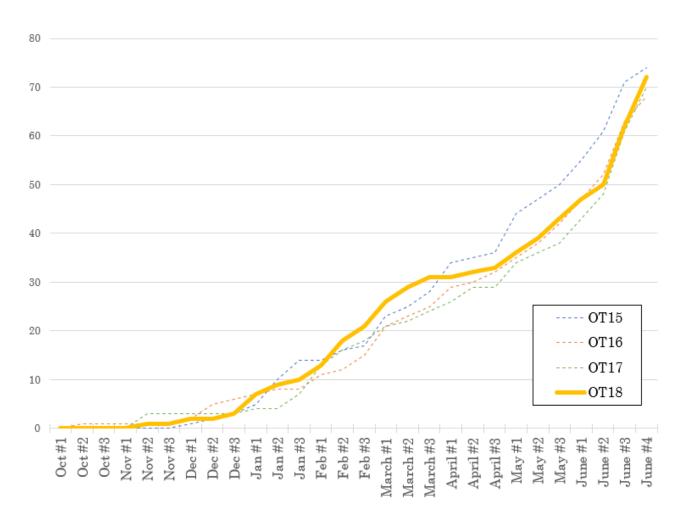
The following chart plots the pace at which the court fills its merits docket for a given term. Each date marker represents the conference within a given sitting. For instance, Feb #3 is the third February conference, which, during OT18, took place on March 1, 2019. Categorizing grants by their conference within a given sitting ensures more accurate cross-term comparisons.



^{*} The Minimum Distribution Pace presented in this chart reflects the number of petitions that must be granted to fill the court's docket for oral argument while giving the litigants in each case a complete or near-complete briefing schedule. The pace also reflects the number of petitions raised at each conference and other factors affecting the certiorari process.

Pace of Opinions

The following chart plots the pace at which the court releases merits opinions throughout the term, beginning in October and ending in June. This chart includes both opinions released after full briefing and summary reversals. Here, as in the Pace of Grants chart, cases are categorized by their release within a given sitting, rather than by calendar month. For example, the opinions for Feb #3 of OT18 were actually released on March 4, 2019.



Grants Per Conference

					O	cto	ber	Te	rm										
	'06	'07	'08	'09	'10	'11	'12	'13	'14	'15	'16	'17	'18	'19		rage -OT18)	Range (OT06-OT18)	Calendar Weeks Covered	Grants Per Weeks Covered (OT06-OT18)
Feb #1	4	2	8	9	3	7	6	4	0	1	5	6	1	2	4.3		0-9	4	1.1
Feb #2	0	3	3	1	1	0	0	2	5	2	0	3	3	1	1.8	6.9	0-5	1	1.8
Feb #3	1	0	0	1	3	1	0	1	1	1	0	0	2	1	0.8		0-3	1	0.8
March #1	0	0	8	0	4	2	2	3	1	2	1	0	1	4	1.8		0-8	2	0.9
March #2	1	2	2	1	0	1	1	2	1	3	1	2	0	0	1.3	4.2	0-3	1	1.3
March #3	1	0	2	1	0	2	2	1	1	0	1	2	1	1	1.1		0-2	1	1.1
April #1	3	0	2	3	4	1	1	2	3	0	0	0	0	0	1.5		0-4	2	0.7
April #2	0	1	2	3	2	0	0	1	2	2	2	0	2	4	1.3	4.3	0-3	1	1.3
April #3	1	1	0	4	0	2	1	1	2	1	2	2	3	0	1.5		0-4	1	1.5
May #1	4	0	1	4	1	1	0	1	1	1	0	0	2	0	1.2		0-4	2	0.6
May #2	0	3	0	1	5	1	1	5	1	3	0	1	4	1	1.9	4.2	0-5	1	1.9
May #3	1	4	0	1	1	1	1	2	1	0	1	1	0	1	1.1		0-4	1	1.1
June #1	4	1	0	2	0	2	1	2	0	3	3	1	0	3	1.5		0-4	1	1.5
June #2	1	3	3	4	4	4	2	1	2	2	0	1	0	5	2.1	1	0-4	1	2.5
June #3	2	1	3	3	3	4	1	4	3	1	2	0	5	0	2.5	15.9	0-5	1	2.6
June #4	5	5	9	7	7	13	10	12	13	9	11	8	14	17	9.9	1	5-14	1	8.7
Oct #1	9	17	10	11	13	7	9	8	12	13	8	9	5		10.1		5-17	13	0.8
Oct #2	2	0	1	5	7	2	7	2	0	0	3	0	0		2.2	14.2	0-7	2	1.5
Oct #3	1	2	1	2	1	4	1	2	3	3	0	4	1		1.9	1	0-4	1	2.2
Nov #1	4	2	2	3	5	1	4	1	0	1	5	0	3		2.4		0-5	2	1.4
Nov #2	2	1	1	0	0	5	1	0	4	7	1	0	5		2.1	6.5	0-7	1	1.8
Nov #3	0	1	5	1	2	3	4	2	2	2	0	3	2		2.1		0-5	1	2.1
Dec #1	0	3	2	3	3	4	3	4	2	0	0	0	2		2.0		0-4	1	2.1
Dec #2	3	3	2	2	2	1	2	1	3	4	7	1	0		2.4	8.5	1-7	2	1.2
Dec #3	5	6	2	3	3	5	5	2	3	7	4	7	2		4.2		2-7	1	3.8
Jan #1	7	6	4	1	5	1	3	8	0	1	0	0	6		3.2		0-8	4	0.8
Jan #2	4	4	6	5	0	0	6	3	6	4	11	11	8		5.2	9.8	0-11	1	4.3
Jan #3	7	2	0	0	0	1	2	0	1	3	1	1	0		1.4		0-7	1	1.5
Total	72	73	79	81	79	76	76	77	73	76	69	63	72	40	7	4.3	63-81	52	1.4

Opinions Per Week

						Octobe	r Term	1						Average		Range
	'06	'07	'08	'09	'10	'11	'12	'13	'14	'15	'16	'17	'18	(OT 06-O	T17)	(OT06-OT17)
Oct #1	0	0	0	0	0	0	0	0	0	0	0	0	0	0.0		0-0
Oct #2	0	0	1	0	0	0	0	0	0	0	1	0	0	0.2	0.3	0-1
Oct #3	1	0	0	1	0	0	0	0	0	0	0	0	0	0.2		0-1
Nov #1	0	0	0	0	0	1	0	2	0	0	0	0	0	0.3		0-2
Nov #2	0	1	1	1	1	3	1	0	2	0	0	3	1	1.1	1.8	0-3
Nov #3	1	0	0	1	1	0	1	0	1	0	0	0	0	0.4		0-1
Dec #1	0	0	1	1	1	0	1	3	0	1	1	0	1	0.8		0-3
Dec #2	1	2	0	5	0	0	1	2	2	1	3	0	0	1.4	3.4	0-5
Dec #3	2	3	1	0	1	2	1	1	2	1	1	0	1	1.3		0-3
Jan #1	4	3	4	4	2	7	4	3	4	2	1	1	4	3.3		1-7
Jan #2	1	3	5	5	3	4	1	1	6	5	1	0	2	2.9	8.8	1-6
Jan #3	3	1	6	1	4	4	1	3	1	4	0	3	1	2.6		0-6
Feb #1	5	5	5	5	4	7	9	6	3	0	3	6	3	4.8		0-9
Feb #2	1	2	3	3	6	1	4	5	2	2	1	3	5	2.8	9.5	1-6
Feb #3	2	1	4	2	3	1	1	1	2	1	3	2	3	1.9		1-4
March #1	1	2	2	1	3	7	4	3	4	6	6	3	5	3.5		1-7
March #2	2	2	5	5	2	5	3	2	3	2	2	1	3	2.8	7.8	1-5
March #3	2	1	2	0	2	2	1	0	0	3	2	2	2	1.4		0-3
April #1	5	5	4	4	2	4	4	4	3	6	4	2	0	3.9		2-6
April #2	3	1	4	3	2	2	1	3	2	1	1	3	1	2.2	7.9	1-4
April #3	5	1	4	2	2	0	1	3	1	1	2	0	1	1.8		0-5
May #1	1	1	2	3	3	1	3	1	6	8	3	5	3	3.1		1-8
May #2	5	4	3	6	6	5	4	5	3	3	3	2	3	4.1	10	2-6
May #3	1	3	2	5	2	2	2	3	5	3	4	2	4	2.8		1-5
June #1	4	3	5	4	8	2	3	5	1	5	5	5	4	4.2		1-8
June #2	8	9	6	9	9	2	7	6	9	6	5	5	3	6.8	25.9	2-9
June #3	6	7	7	10	10	8	8	8	8	10	11	13	12	8.8	25.9	6-13
June #4	8	10	2	5	5	5	12	3	3	3	5	9	10	5.8		2-12
Total	72	70	79	86	82	75	78	73	73	74	68	70	72	75	75	68-86

Oral Argument - Justices

For our purposes, the number of "questions" per argument is simply the number of times a given justice's name appears in the argument transcript in capital letters. To account for the chief justice's administrative comments – such as his call for an advocate to begin – his tally for each case has been uniformly reduced by three "questions."

Average Number of Questions Per Argument								
	Average							
Sotomayor	23.9							
Breyer	18.8							
Kavanaugh	15.5							
Kagan	15.2							
Gorsuch	14.6							
Roberts	13.6							
Alito	13.4							
Ginsburg	8.3							
Thomas	0.0							

Frequency as the Top Questioner or as a Top 3 Questioner								
	Freq. Top 1	Freq. Top 3						
Sotomayor	46%	78%						
Breyer	17%	54%						
Gorsuch	14%	42%						
Kavanaugh	13%	35%						
Roberts	6%	29%						
Kagan	6%	39%						
Ginsburg	5%	10%						
Alito	6%	35%						
Thomas	0%	0%						

Cases With Most Total Justice Questions								
	Questions							
Rucho	275							
Commerce	219							
Am. Legion	212							
PDR Network	199							
Kaestner Tr.	174							
Rehaif	166							
Manhattan	163							
Cougar Den	161							
Davis	153							
Murphy	153							

Most Active Arguments										
	Argument	Number of Questions (% of all questions)								
Roberts	Dawson	33 (23%)								
Thomas	Flowers	3 (2%)								
Ginsburg	$Fort\ Bend$	34 (37%)								
Breyer	Halleck	50 (31%)								
Alito	Rucho	51 (19%)								
Sotomayor	Commerce	58 (26%)								
Kagan	Am. Legion	38 (18%)								
Gorsuch	Rehaif	43 (26%)								
Kavanaugh	Rucho	51 (19%)								

Frequency as the First Questioner										
	Freq	uency								
Ginsburg	24/58	41%								
Sotomayor	27/69	39%								
Roberts	9/ 69	13%								
Alito	5/ 69	7%								
Kagan	2/69	3%								
Breyer	1/69	1%								
Gorsuch	1/69	1%								
Thomas	0/ 69	0%								
Kavanaugh	0/ 61	0%								

Oral Argument - Advocates

	Overview												
OT12 OT13 OT14 OT15 OT16 OT17 OT1													
Number of Different Advocates	120	121	112	117	100	113	124						
Number of Total Appearances	193	185	178	186	158	163	182						

Appearances by Advocates Who	OT12	OT13	OT14	OT15	OT16	OT17	OT18
Are from the Office of the Solicitor General	64 (33%)	61 (33%)	56 (31%)	59 (32%)	48 (30%)	48 (29%)	52 (29%)
Have experience in the Office of the Solicitor General	Not Available	85 (47%)	78 (46%)	84 (71%)	73 (48%)	71 (65%)	88 (48%)
Have argued at least twice during the Term	104 (54%)	96 (52%)	104 (58%)	109 (59%)	94 (59%)	77 (47%)	92 (51%)
Are "expert" Supreme Court litigators*	137 (71%)	131 (71%)	116 (66%)	136 (74%)	115 (74%)	89 (56%)	125 (69%)
Are based in Washington, D.C.**	125 (65%)	119 (64%)	101 (57%)	122 (66%)	97 (61%)	97 (60%)	109 (61%)
Are female	33 (17%)	28 (15%)	34 (19%)	32 (18%)	33 (21%)	19 (12%)	31 (17%)
Are female and not from the Office of the Solicitor General***	17 (13%)	11 (9%)	17 (14%)	13 (10%)	15 (14%)	10 (9%)	21 (12%)

Most Popular Advocate Origins								
State	Total							
Washington, D.C.	109							
California	12							
New York	10							
Texas	8							

Most Popular Supreme Court Clerkships											
Clerkship Appearances Advocates											
Antonin Scalia	26	11									
John G. Roberts	15	9									
Stephen Breyer	10	7									
Ruth Bader Ginsburg	7	4									

Most Popular Law Schools											
Law School	Appearances	Advocates									
Harvard	34	24									
Yale	33	18									
Chicago	15	7									
Stanford	9	5									
Michigan	8	5									

^{*} We adopt Richard Lazarus' definition of an "expert" Supreme Court litigator: one who has argued five or more times before the Supreme Court or works in an office where lawyers have collectively argued more than 10 times. See Richard J. Lazarus, "Advocacy Matters Before and Within the Supreme Court: Transforming the Court by Transforming the Bar," 97 Geo. L.J. 1487, 1490 n.17 (2008).

^{**} An advocate's "origin" is simply the state of origin listed for that lawyer on the court's monthly hearing lists. If attorneys from the Office of the Solicitor General are omitted, lawyers based in Washington, D.C., appeared 59 times during OT18.

*** The percentage figures for this category omit all advocates from the Office of the Solicitor General. They demonstrate the percentage of female advocates from positions other than those within the Office of the Solicitor General as a percentage of all men or women arguing from positions other than those within the Office of the Solicitor General.

^{****} The advocate appearances in *Knick*, argued twice, are counted once.

Oral Argument - Advocates

			Advocates Who Have Argue	d Two or More Cas	ses During OT18		
Name	App OT18	All Time	Position	Law School	Supreme Court Clerkship	U.S. Solicitor General Experience	Gender
David C. Frederick	5	55	Kellogg, Hansen, Todd, Figel & Frederick PLLC	Texas	Byron White	Assistant to the Solicitor General	Male
Jeffrey B. Wall	5	21	Principal Deputy Solicitor General	Chicago	Clarence Thomas	Assistant to the Solicitor General	Male
Noel J. Francisco	5	11	Solicitor General	Chicago	Antonin Scalia	Solicitor General	Male
Paul D. Clement	4	96	Kirkland & Ellis LLP	Harvard	Antonin Scalia	Solicitor General	Male
Edwin S. Kneedler	4	142	Deputy Solicitor General	Virginia	None	Deputy Solicitor General	Male
Kannon K. Shanmugam	4	27	Williams & Connolly LLP*	Harvard	Antonin Scalia	Assistant to the Solicitor General	Male
Malcolm L. Stewart	4	83	Deputy Solicitor General	Yale	Harry Blackmun	Deputy Solicitor General	Male
Daniel L. Geyser	4	8	Geyser PC	Harvard	None	None	Male
Shay Dvoretzky	3	10	Jones Day LLP	Yale	Antonin Scalia	None	Male
Eric J. Feigin	3	21	Assistant to the Solicitor General	Stanford	Stephen Breyer	Assistant to the Solicitor General	Male
Jeffrey L. Fisher	3	38	Stanford Supreme Court Clinic	Michigan	John Paul Stevens	None	Male
Allon Kedem	3	11	Assistant to the Solicitor General	Yale	Elena Kagan	Assistant to the Solicitor General	Male
Zachary D. Tripp	3	11	Assistant to the Solicitor General	Columbia	Ruth Bader Ginsburg	Assistant to the Solicitor General	Male
Anthony A. Yang	3	29	Assistant to the Solicitor General	Yale	None	Assistant to the Solicitor General	Male
Jonathan C. Bond	3	4	Assistant to the Solicitor General	George Washington	Antonin Scalia	Assistant to the Solicitor General	Male
Lisa S. Blatt	2	37	Arnold & Porter Kaye Scholer LLP*	Texas	None	Assistant to the Solicitor General	Female
Theodore J. Boutrous Jr.	2	4	Gibson, Dunn & Crutcher LLP	San Diego	None	None	Male
Paul W. Hughes	2	5	Mayer Brown LLP*	Yale	None	None	Male
Neal K. Katyal	2	39	Hogan Lovells LLP	Yale	Stephen Breyer	Acting Solicitor General	Male
Rachel P. Kovner	2	13	Assistant to the Solicitor General	Stanford	Antonin Scalia	Assistant to the Solicitor General	Female
Ann O'Connell Adams	2	21	Assistant to the Solicitor General*	George Washington	William Rehnquist	Assistant to the Solicitor General	Female
Carter G. Phillips	2	87	Sidley Austin LLP	Northwestern	Warren Burger	Assistant to the Solicitor General	Male
Andrew J. Pincus	2	29	Mayer Brown LLP	Columbia	None	Assistant to the Solicitor General	Male
Seth P. Waxman	2	82	WilmerHale LLP	Yale	None	Solicitor General	Male
Michael B. Kimberly	2	5	Mayer Brown LLP*	Yale	None	None	Male
Christopher G. Michel	2	3	Assistant to the Solicitor General	Yale	John G. Roberts	Assistant to the Solicitor General	Male
Erica L. Ross	2	3	Assistant to the Solicitor General	Stanford	Elena Kagan	Assistant to the Solicitor General	Female
Jonathan Ellis	2	3	Assistant to the Solicitor General	Pennsylvania	John G. Roberts	Assistant to the Solicitor General	Male
Michael R. Huston	2	3	Assistant to the Solicitor General	Michigan	John G. Roberts	Assistant to the Solicitor General	Male
Morgan Ratner	2	3	Assistant to the Solicitor General	Harvard	John G. Roberts	Assistant to the Solicitor General	Female
Toby J. Heytens	2	9	Solicitor General of Virginia	Virginia	Ruth Bader Ginsburg	Assistant to the Solicitor General	Male
Total: 30							

^{*}Since their last oral arguments so far this term, these attorneys have moved to new positions.

Cases are sorted by date of decision. Dissenting justices are shaded in gray and the author of the majority opinion is highlighted in red.

Case Name	Decided	Vote	Author	Sotomayor	Ginsburg	Kagan	Breyer	Roberts	Kavanaugh	Gorsuch	Alito	Thomas
Mount Lemmon Fire District v. Guido	November 6, 2018	8-0	Ginsburg			9	100			1	(6)	
Weyerhaeuser v. U.S. Fish and Wildlife Service	November 27, 2018	8-0	Roberts		S		100	9		I		
United States v. Stitt	December 10, 2018	9-0	Breyer			9	1	9	28	The state of the s		
$Es condido\ v.\ Emmons$	January 7, 2019	9-0	Per Curiam		1	9	1	9	1	1		
Shoop v. Hill	January 7, 2019	9-0	Per Curiam			1	1	9	F		9	
Culbertson v. Berryhill	January 8, 2019	9-0	Thomas			9	16	9	3	1	•	
Henry Schein v. Archer and White Sales	January 8, 2019	9-0	Kavanaugh			9	160	9	9	T.	9	
Stokeling v. United States	January 15, 2019	5-4	Thomas	•	1		1	(6)	4	T		

Case Name	Decided	Vote	Author	Sotomayor	Ginsburg	Kagan	Breyer	Roberts	Kavanaugh	Gorsuch	Alito	Thomas
New Prime v. Oliveira	January 15, 2019	8-0	Gorsuch			1	160	9		To the second	9	9
Helsinn Healthcare v. Teva Pharmaceuticals	January 22, 2019	9-0	Thomas				(B)	6	9			
Moore v. Texas	February 19, 2019	6-3	Per Curiam			9	1	9	3	T.	9	
$Timbs\ v.\ Indiana$	February 20, 2019	9-0	Ginsburg			6	The state of the s	9	B	T	9	
Dawson v. Steager	February 20, 2019	9-0	Gorsuch		1	8		9	B	T		
Yovino v. Rizo	February 25, 2019	9-0	Per Curiam					9	F	1		
$Nutraceutical\ v.\ Lambert$	February 26, 2019	9-0	Sotomayor			9	(S)	9	25	To the second		
Jam v. International Finance Corp.	February 27, 2019	7-1	Roberts		1	1	The state of the s	9		T		

Case Name	Decided	Vote	Author	Sotomayor	Ginsburg	Kagan	Breyer	Roberts	Kavanaugh	Gorsuch	Alito	Thomas
Garza v. Idaho	February 27, 2019	6-3	Sotomayor			1	TO SOLVE THE PROPERTY OF THE P	9	The state of the s	The state of the s	•	
$Madison\ v.\ Alabama$	February 27, 2019	5-3	Kagan				166	9		1		
Fourth Estate Public Benefit Corp. v. Wall-Street.com	March 4, 2019	9-0	Ginsburg			8	1	9	B		9	
BNSF Railway v. Loos	March 4, 2019	7-2	Ginsburg			6	1	9	T	I	9	
Rimini Street Inc. v. Oracle USA Inc.	March 4, 2019	9-0	Kavanaugh		S		1	9	8	T.		
Washington Department of Licensing v. Cougar Den	March 19, 2019	5-4	Breyer			8			1	E		
Nielsen v. Preap	March 19, 2019	5-4	Alito	•		0	166	9	F	1		
Air & Liquid Systems v. Devries	March 19, 2019	6-3	Kavanaugh		S	9	1	9		1	•	

Case Name	Decided	Vote	Author	Sotomayor	Ginsburg	Kagan	Breyer	Roberts	Kavanaugh	Gorsuch	Alito	Thomas
Obduskey v. McCarthy & Holthus LLP	March 20, 2019	9-0	Breyer			6	S	9	SE SE	T	•	
Frank v. Gaos	March 20, 2019	8-1	Per Curiam				1	9	F	I		
Sudan v. Harrison	March 26, 2019	8-1	Alito		-	9	1	9	3	T		
Sturgeon v. Frost	March 26, 2019	9-0	Kagan				1	9	3	1	9	
Lorenzo v. Securities Exchange Commission	March 27, 2019	6-2	Breyer			9	18	9		1		
Biestek v. Berryhill	April 1, 2019	6-3	Kagan		S			9	T			
Bucklew v. Precythe	April 1, 2019	5-4	Gorsuch					9	TE	B		
Lamps Plus v. Varela	April 24, 2019	5-4	Roberts		8	8	160	9	T	T		

Case Name	Decided	Vote	Author	Sotomayor	Ginsburg	Kagan	Breyer	Roberts	Kavanaugh	Gorsuch	Alito	Thomas
Thacker v. Tennessee Valley Authority	April 29, 2019	9-0	Kagan	- Solding of the sold		Tigut.		9			•	
California Franchise Tax Board v. Hyatt	May 13, 2019	5-4	Thomas	•		0	Total Park	9	Tage of the same o	1		
Cochise Consultancy v. United States ex rel. Hunt	May 13, 2019	9-0	Thomas			9	1		3	To the second		
Apple v. Pepper	May 13, 2019	5-4	Kavanaugh			9			E			
Merck Sharp & Dohme Corp. v. Albrecht	May 20, 2019	9-0	Breyer		-	6			B	U	•	
Herrera v. Wyoming	May 20, 2019	5-4	Sotomayor			1			1	T	•	
Mission Product Holdings Inc. v. Tempnology, LLC	May 20, 2019	8-1	Kagan				1	9	T	1		
Nieves v. Bartlett	May 28, 2019	6-3	Roberts		2	9	1	9	E	I	9	

Case Name	Decided	Vote	Author	Sotomayor	Ginsburg	Kagan	Breyer	Roberts	Kavanaugh	Gorsuch	Alito	Thomas
Home Depot v. Jackson	May 28, 2019	5-4	Thomas				Diego.	9				
Smith v. Berryhill	May 28, 2019	9-0	Sotomayor			9	THE STATE OF THE S	9	949	To the second		
Box v. Planned Parenthood of Indiana and Kentucky	May 28, 2019	7-2	Per Curiam		S	9	1	9	B	B		
Mont v. United States	June 3, 2019	5-4	Thomas		9	1		9	B	13	9	
Fort Bend County, Texas v. Davis	June 3, 2019	9-0	Ginsburg			1	1	6	T			
Taggart v. Lorenzen	June 3, 2019	9-0	Breyer			9	1	9	3			
Azar v. Allina Health Services	June 3, 2019	7-1	Gorsuch			1		9		1		
Parker Drilling Management Services, Ltd. v. Newton	June 10, 2019	9-0	Thomas			1		9	25	T	•	

Case Name	Decided	Vote	Author	Sotomayor	Ginsburg	Kagan	Breyer	Roberts	Kavanaugh	Gorsuch	Alito	Thomas
Return Mail Inc. v. United States Postal Service	June 10, 2019	6-3	Sotomayor		-	8	166	9	T	T		
Quarles v. United States	June 10, 2019	9-0	Kavanaugh			1	1	6	(Feb.)	E	9	
Virginia Uranium v. Warren	June 17, 2019	6-3	$\operatorname{Gorsuch}$			9	100		1		•	
Manhattan Community Access Corp. v. Halleck	June 17, 2019	5-4	Kavanaugh		1	6	1887	9		1		
Gamble v. United States	June 17, 2019	7-2	Alito			1	9	9	The state of the s	1		
Virginia House of Delegates v. Bethune- Hill	June 17, 2019	5-4	Ginsburg			1	100	9	1	1		
PDR Network, LLC v. Carlton & Harris Chiropractic Inc.	June 20, 2019	9-0	Breyer			9		9	25	1	9	
The American Legion v. American Humanist Association	June 20, 2019	7-2	Alito			1	1	9	3	1		

Case Name	Decided	Vote	Author	Sotomayor	Ginsburg	Kagan	Breyer	Roberts	Kavanaugh	Gorsuch	Alito	Thomas
McDonough v. Smith	June 20, 2019	6-3	Sotomayor			0	1	9	•	To the second	•	
Gundy v. United States	June 20, 2019	5-3	Kagan				1					
Rehaif v. United States	June 21, 2019	7-2	Breyer				3	9	F	T		
Flowers v. Mississippi	June 21, 2019	7-2	Kavanaugh			9		9	Ta la			
Knick v. Township of Scott, Pennsylvania	June 21, 2019	5-4	Roberts		2		166	9	F	1		
North Carolina Department of Revenue v. The Kimberly Rice Kaestner 1992 Family Trust	June 21, 2019	9-0	Sotomayor				166	9	35	E		
The Dutra Group v. Batterton	June 24, 2019	6-3	Alito					9	75	U		
United States v. Davis	June 24, 2019	5-4	Gorsuch			9			1	B		

Case Name	Decided	Vote	Author	Sotomayor	Ginsburg	Kagan	Breyer	Roberts	Kavanaugh	Gorsuch	Alito	Thomas
Food Marketing Institute v. Argus Leader Media	June 24, 2019	6-3	Gorsuch	•		8	160	9	6	1		
Iancu v. Brunetti	June 24, 2019	6-3	Kagan						35	1		
Tennessee Wine & Spirits Retailers Association v. Thomas	June 26, 2019	7-2	Alito			8	1	6	3			
Kisor v. Wilkie	June 26, 2019	9-0	Kagan					9	3	T	9	
United States v. Haymond	June 26, 2019	5-4	Gorsuch		1	9			3			
Mitchell v. Wisconsin	June 27, 2019	5-4	Alito		2		1	9				
Department of Commerce v. New York	June 27, 2019	5-4	Roberts		-	1	1	9			•	
Rucho v. Common Clause	June 27, 2019	5-4	Roberts		8	8	160	6	1	1		

Voting Alignment – 5-4 Cases

Cases are sorted by date of decision. Dissenting justices are shaded in gray and the author of the majority opinion is highlighted in red.

Case Name	Decided	Vote	Author	Sotomayor	Ginsburg	Kagan	Breyer	Roberts	Kavanaugh	Gorsuch	Alito	Thomas
Stokeling v. United States	January 15, 2019	5-4	Thomas	•	9	1	1	(8)	B	1	•	
$Madison\ v.\ Alabama$	February 27, 2019	5-3	Kagan				9	9			•	
Washington Department of Licensing v. Cougar Den	March 19, 2019	5-4	Breyer			9			1	E	•	
Nielsen v. Preap	March 19, 2019	5-4	Alito			8	1660 A	9	F	E		
Bucklew v. Precythe	April 1, 2019	5-4	Gorsuch				To the second	9	1		9	
Lamps Plus v. Varela	April 24, 2019	5-4	Roberts				166	9	F	T		
California Franchise Tax Board v. Hyatt	May 13, 2019	5-4	Thomas				Total Park	9	F	T		
Apple v. Pepper	May 13, 2019	5-4	Kavanaugh			9	1		1			

Voting Alignment – 5-4 Cases

Case Name	Decided	Vote	Author	Sotomayor	Ginsburg	Kagan	Breyer	Roberts	Kavanaugh	Gorsuch	Alito	Thomas
Herrera v. Wyoming	May 20, 2019	5-4	Sotomayor			1	-	9	(8)	T	•	
Home Depot v. Jackson	May 28, 2019	5-4	Thomas			•				1		
Mont v. United States	June 3, 2019	5-4	Thomas			8	(B)	9	E	B		
Manhattan Community Access Corp. v. Halleck	June 17, 2019	5-4	Kavanaugh			0		9		I		
Virginia House of Delegates v. Bethune- Hill	June 17, 2019	5-4	Ginsburg			1	()	9	T8)	1		
Gundy v. United States	June 20, 2019	5-3	Kagan			8				1		
Knick v. Township of Scott, Pennsylvania	June 21, 2019	5-4	Roberts				(E)	9	B	T	9	
United States v. Davis	June 24, 2019	5-4	Gorsuch			1		9	1			

Voting Alignment – 5-4 Cases

Case Name	Decided	Vote	Author	Sotomayor	Ginsburg	Kagan	Breyer	Roberts	Kavanaugh	Gorsuch	Alito	Thomas
United States v. Haymond	June 26, 2019	5-4	Gorsuch			1	1	6	1	T.		
Mitchell v. Wisconsin	June 27, 2019	5-4	Alito				1	(9)	1			
Department of Commerce v. New York	June 27, 2019	5-4	Roberts			8	166	9	1			
Rucho v. Common Clause	June 27, 2019	5-4	Roberts		2		See .	6	F	T	•	