#### **Final Stat Pack for October Term 2018**

Opinions By Sitting	2
Circuit Scorecard	3-4
Merits Cases By Vote Split	5
Term Index	6
Makeup of the Merits Docket	7
Total Opinion Authorship	8
Total Opinions Over Time	9
Opinions Authored By Each Justice	10
Workload	11-12
Summary Reversals	13
Majority Opinion Authorship	14
Strength of the Majority	15
Unanimity	16-17
Frequency in the Majority	18
5-4 Cases	19-21
Majority Opinion Distribution	22
Justice Agreement	23-26
Time Btwn. Oral Argument and Opinion	27
Pace of Grants	28
Pace of Opinions	29
Grants Per Conference	30
Opinions Per Week	31
Oral Argument – Justices	32
Oral Argument – Advocates	00.04
	33-34
Voting Alignment – All Cases	33-34 35-43

#### Summary of the Term

Total Merits Opinions Released	72	
+ Signed merits opinions after oral argument		66
+ Per Curiam merits opinions after oral argument		1
+ Summary reversals		5
Total Merits Opinions Expected	72	
+ Petitions granted and set for argument		72
+ Summary reversals		5
- Cases removed from argument calendar		2
- Cases dismissed after oral argument		1
- Cases consolidated after oral argument		1
- Cases restored to argument calendar for OT19		1
Cases Set for Argument During OT19	41	

\* You can find past Stat Packs here: <<u>https://www.scotusblog.com/reference/stat-pack/</u>>. A few matters regarding our methodology are worth mentioning at the outset. First, SCOTUSblog treats consolidated cases as a single case, as determined by the case with the lowest docket number (prior to the release of an opinion) or the case that is captioned with an opinion. To the extent that two cases are argued separately but later decided with only one opinion, we will remove one of the cases from this Stat Pack, except to include it in the Pace of Grants chart to maintain cross-conference comparisons. The most unusual way we manage these later-consolidated cases is to merge the oral-argument data for the two cases. We combine the questions asked by each justice in the separate oral argument proceedings into one "consolidated" session. Second, this Stat Pack frequently uses the term "merits opinions," "merits docket" or "merits cases." Those three terms are used interchangeably, and signify the set of cases decided "on the merits." Those cases include signed opinions after oral argument (the bulk of all merits cases), most per curiam opinions released after oral argument, summary reversals (cases decided with per curiam opinions without briefing or oral argument, often to reverse a lower court), and cases decided by an equally divided (4-4) court. Cases that are dismissed as improvidently granted are not included in our tally of merits cases.

#### **Opinions By Sitting**

nomas1121118insburg111116186rever1112-1288ito11211187ito mayor-1111187							<b>—</b>				U							
one of and finition of a serie of a s																		
<form>nambImage</form>	Roberts	1		2		1				-			1		1			
<table-container>nnmnnnn&lt;</table-container>	Thomas	1		1		1		2		1			1		1		8	
ind <td>Ginsburg</td> <td>1</td> <td></td> <td>1</td> <td></td> <td>1</td> <td></td> <td>-</td> <td></td> <td>-</td> <td></td> <td></td> <td>1</td> <td></td> <td></td> <td></td> <td>6</td>	Ginsburg	1		1		1		-		-			1				6	
name	Breyer	1		1		1		2		-			1					
<table-container>name rand<math>1 - "21 - "31 - "31 - "31 - "31 - "&lt;</math></table-container>	Alito	1		_				1		-								
name111 <th co<="" td=""><td>Sotomayor</td><td></td><td></td><td>-</td><td></td><td></td><td></td><td>-</td><td></td><td>-</td><td></td><td></td><td>1</td><td></td><td></td><td></td><td></td></th>	<td>Sotomayor</td> <td></td> <td></td> <td>-</td> <td></td> <td></td> <td></td> <td>-</td> <td></td> <td>-</td> <td></td> <td></td> <td>1</td> <td></td> <td></td> <td></td> <td></td>	Sotomayor			-				-		-			1				
name	Kagan			-				1		1			-					
<table-container>'''''''''''''''</table-container>																		

\*After oral argument in *Knick* on October 3, 2018, the Supreme Court ordered new briefing and heard reargument on January 16, 2019. After oral argument in *Emulex* on April 15, 2019, the court dismissed *Emulex* as improvidently granted. The court decided *Benisek* together with *Rucho* on June 27, 2019. On June 27, 2019, the justices set *Murphy* for reargument in October Term 2019.

#### **Circuit Scorecard**

October 7	Cerm 2018							October 7	Гегт 2019	
	Number	Percent	Decided	Aff'd	Rev'd	Aff'd %	Rev'd %		Number	Percent
CA1	2	3%	2	1	1	50%	50%	CA1	1	2%
CA2	5	7%	5	1	4	20%	80%	CA2	5	11%
CA3	3	4%	3	1	2	33.33%	66.67%	CA3	3	7%
CA4	4	5%	4	2	2	50%	50%	CA4	2	5%
CA5	4	5%	4	2	2	50%	50%	CA5	4	9%
CA6	7	9%	7	4	3	57.14%	42.86%	CA6	3	7%
CA7	1	1%	1	0	1	0%	100%	CA7	0	0%
CA8	4	5%	4	1	3	25%	75%	CA8	1	2%
CA9	14	19%	14	2	12	14.29%	85.71%	CA9	4	9%
CA10	2	4%	2	1	1	50%	50%	CA10	2	5%
CA11	7	9%	7	4	3	57.14%	42.86%	CA11	6	14%
CA DC	3	4%	3	2	1	66.67%	33.33%	CA DC	2	5%
CA Fed	4	5%	4	2	2	50%	50%	CA Fed	4	9%
State	11	15%	11	2	9	18%	82%	State	7	16%
Dist. Court	3	4%	3	1	2	33.33%	66.67%	Dist. Court	-	-
Original	0	0%	-	-	-	-	-	Original	-	-
	74	100%	74	26	48	35.14%	64.86%		44	100%

\* For the circuit scorecards only, we treat certain consolidated cases as separate decisions rather than as one. For consolidated cases that stemmed from different lower court decisions, such as the cases consolidated as *United States v. Stitt*, we counted the cases separately on this table to most accurately reflect the Supreme Court's treatment of the precedents below. For cases that were consolidated in the court below, such as the two petitions from the U.S. Court of Appeals for the 4th Circuit in *The American Legion v. American Humanist Association* and *Maryland-National Capital Park and Planning Commission v. AHA*, we count the Supreme Court's decision only once. Throughout the rest of the Stat Pack consolidated cases are uniformly treated as a single case.

\*\* For purposes of the Circuit Scorecard, we include as "affirmances" merits opinions that let stand the lower-court opinion, such as Justice Ginsburg's opinion in *Virginia House of Delegates v. Bethune-Hill*, in which the court held that the appellants lacked standing and dismissed the appeal. Similarly, we include as "reversals" opinions that may in fact only vacate the lower-court decision and remand for further consideration, such as Justice Thomas' opinion in *Parker Drilling Management Services, Ltd. v. Newton*.

\*\*\* The circuit scorecard does not include Emulex v. Varjabedian, which was dismissed as improvidently granted. Carpenter v. Murphy is counted under the scorecard for October Term 2019.

## **Circuit Scorecard**

This chart features affirmance and reversal rates for each circuit and each justice. The first number is the number of times a particular justice voted to affirm a decision of the court below and the second number is the number of times that justice voted to vacate or reverse the decision below.

	Roberts	Thomas	Ginsburg	Breyer	Alito	Sotomayor	Kagan	Gorsuch	Kavanaugh	Total Votes	Overall Decisions
CA1	1-1	1-1	1-1	1-1	1-1	1-1	1-1	2-0	0-1	9-8	1-1
CA2	0-5	2-3	3-2	3-2	1-4	3-2	4-1	1-4	0-4	17-27	1-4
CA3	1-2	0-3	2-1	2-1	0-3	2-1	2-1	0-3	1-2	10-17	1-2
CA4	0-4	2-2	3-1	1-3	0-4	3-1	2-2	1-3	1-3	13-23	2-2
CA5	1-3	1-3	2-2	2-2	1-3	2-2	2-2	2-2	1-2	14-21	2-2
CA6	4-3	3-4	3-4	3-4	4-3	2-5	3-4	1-6	4-3	27-36	4-3
CA7	0-1	0-1	1-0	0-1	0-1	1-0	0-1	0-1	0-1	2-7	0-1
CA8	1-3	2-2	1-3	1-3	1-3	1-3	0-4	2-2	1-3	10-26	1-3
CA9	1-13	2-12	6-8	5-9	1-13	6-8	4-10	2-12	1-12	28-97	2-12
CA10	2-0	2-0	1-1	1-1	2-0	1-1	1-1	1-1	2-0	13-5	1-1
CA11	3-4	5-2	2-5	4-3	5-2	3-4	3-4	3-4	4-3	32-31	4-3
CA DC	2-1	1-2	2-1	2-1	2-1	2-1	2-1	1-2	0-0	14-10	2-1
CA Fed	1-3	2-2	3-1	2-2	2-2	1-3	3-1	2-2	2-2	18-18	2-2
State	2-9	6-5	4-7	3-8	5-6	4-7	4-7	7-4	2-8	37-61	2-9
Dist. Court	0-3	1-2	3-0	2-1	0-3	3-0	3-0	1-2	0-3	13-14	1-2
Totals	19-55	30-44	37-37	32-42	25-49	35-39	34-40	26-48	19-47	257-401	26-48

## Merits Cases By Vote Split

9-0 28 (39%)		5)			7-2 8 (11%	(o)	6-3 11 (15%)	5-4 20 (28%)	
<i>Mt. Lemmon</i> (8-0)	Jam (7-1	·			BNSF Ra	•		Moore (PC)	Stokeling
Weyerhaeuser (8-0)	Frank (I				Lorenzo (	6-2)		Garza	Madison (5-3)
Stitt	Harrison				Box (PC)			Air & Liquid	Cougar Den
Emmons (PC)	Mission				Gamble			Biestek	Preap
Hill (PC)	Allina (7	7-1)			Am. Legio	on		Nieves	Bucklew
Culbertson					Rehaif			Return Mail	Lamps Plus
Schein					Flowers			Va. Uranium	Hyatt
New Prime (8-0)				1	Tenn. Wir	ne		McDonough	Apple
Helsinn								Dutra	Herrera
Timbs								Brunetti	Home Depot
Dawson								Food Mrkt.	Mont
Rizo (PC)									Bethune
Nutraceutical			-	Past '	Terms				Manhattan
Fourth Est.			9-0	8-1	7-2	6-3	5-4		Gundy (5-3)
Rimini		07710	4.00/	1.00/	150/	<b>F</b> 0/	200/		Knick
Obduskey		OT10	46%	12%	15%	5%	20%		Davis
Sturgeon		OT11	45%	11%	8%	17%	20%		Haymond
Thacker		OT12	49%	5%	9%	8%	29%		Rucho
Cochise									Commerce
Merck		OT13	66%	3%	10%	8%	14%		Mitchell
Smith		<b>OT</b> 14	41%	7%	12%	15%	26%		
Fort Bend		07717	400/	110/	0.00/	110/	<b>F</b> 0/		
Taggart		OT15	48%	11%	% 20% 11% 5%				
Parker	<b>OT16</b> 59% 9%				17%	4%	10%		
Quarles	<b>OT17</b> 39% 8%				15%	10%	26%		
PDR				0.00	10/0	10/0	_0/0		

\* We treat cases with eight or fewer votes as if they were decided by the full court. For 8-0, 7-1 and 6-2 decisions, we simply assume that the nonparticipating justice would have joined the majority. In cases that are decided 5-3, we look at each case individually to decide whether it was more likely that the nonparticipating justice would join the majority or the dissent. Our assumption that nine justices voted in each case applies only to figures that treat each case as a whole, like the chart above, and not to figures that focus on the behavior of individual justices, like our Justice Agreement charts.

19%

\*\* For cases that are decided by a 5-4 vote, we provide information about whether the majority was made up of the most common conservative bloc (Roberts, Thomas, Alito, Gorsuch and Kavanaugh), the most liberal bloc (Ginsburg, Breyer, Sotomayor and Kagan) along with any of the more conservative justices, or a more uncommon alignment. A conservative lineup is marked with a red square, a liberal lineup is marked with a blue square, and all others are marked with a yellow square.

\*\*\* For per curiam opinions, we assume that all justices who do not publicly dissent voted with the majority.

Kaestner Tr. Kisor 49%

Avg.

8%

13%

10%

\*\*\*\* Commerce is classified as conservative because the five more conservative justices agree that the secretary of the Department of Commerce did not violate the enumeration clause or the Census Act in deciding to reinstate a citizenship question on the 2020 census questionnaire.

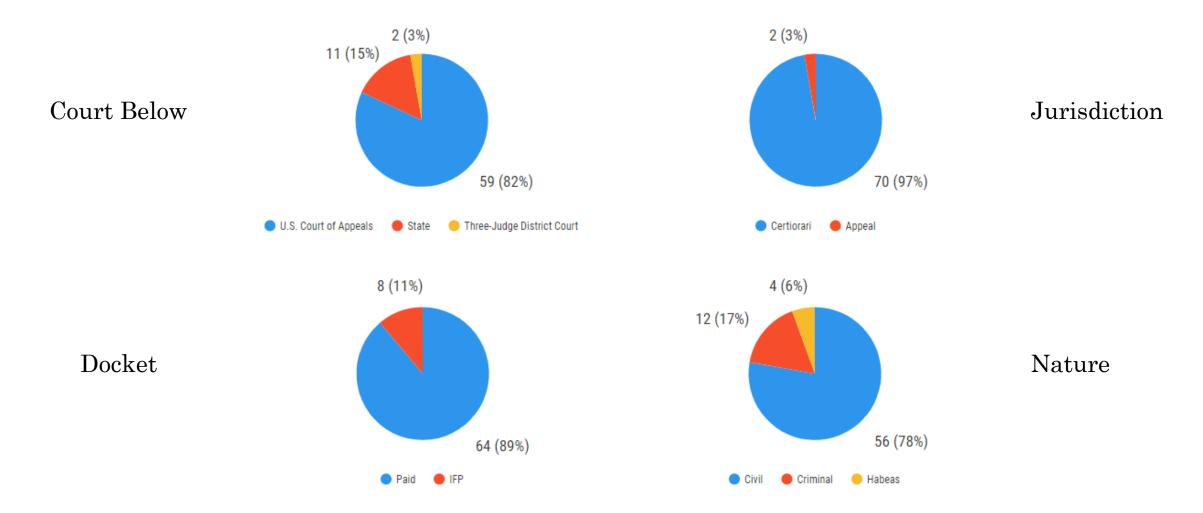
#### **Term Index**

This chart includes a summary of the cases for the term including (1) majority opinion author, (2) vote, (3) days between argument and opinion, (4) judgment, and (5) court below. For each sitting, the chart provides the number of majority opinions written by each justice and the average number of days between argument and opinion for that justice's majority opinions.

	-		inui		1 111	ajoiny	opinion	5 111	uuun oy	each justice and		iver	age in	inde.	1 of uays		JII arg		-		it just		Jointy	opinio	115.		
	October					-			-	November			-						December				-	-			
1		JGR				CA5	JGR	1	57d	Schein			71d	R	CA5		2			BMK					JGR	1	183d
2	Mt. Lemmon			36d		CA9	CT	1	98d	Lamps Plus			177d	R	CA9	-	1		Nieves	JGR	6-3	183d			CT	1	52d
3	Gundy	EK	5-3	261d	Α	CA2	RBG	1	36d	Cougar Den	SGB	5-4	140d	Α	ST		1	118d	Nutraceutical	SMS	9-0	91d	R	CA9	RBG	1	84d
4	Madison	EK	5 - 3	148d	R	ST	SGB	1	62d	Garza	SMS	6-3	120d	R	ST		1	140d	<i>Murphy</i>					CA10	SGB	1	114d
5	Knick					CA3	SAA	1	160d	Frank	$\mathbf{PC}$	8-1	140d	R	CA9		1	139d	Timbs	RBG	9-0	84d		ST	SAA	1	194d
6	New Prime	NMG	8-0	104d	Α	CA1	SMS	0		Jam	JGR	7-1	119d	R	CADC		1	120d	Dawson	NMG	9-0	79d			SMS	1	91d
7	Stokeling	CT	5-4	98d	Α	CA11	EK	2	205d	Sturgeon	EK	9-0	141d	R	CA9		1	141d	Lorenzo	SGB	6-2	114d	Α	CADC	EK	1	118d
8	Stitt	SGB	9-0	62d	R	CA6	NMG	1	104d	Va. Uranium	NMG	6-3	224d	Α	CA4	NMG	2	148d	Biestek	EK	6-3	118d	Α	CA6	NMG	1	79d
9	Preap	SAA	5-4	160d	R	CA9	BMK	1	160d	Bucklew	NMG	5-4	146d	Α	CA8	BMK	1	71d	Helsinn	CT	9-0	52d	Α	CAFC	BMK	1	168d
10	Air & Liquid	BMK	6-3	160d	Α	CA3	Tot.	9		BNSF Railway	RBG	7-2	118d	R	CA8		1	140d	Gamble	SAA	7-2	194d	Α	CA11	Tot.	9	
11							Expect	9		Harrison	SAA	8-1	139d	R	CA2	Tot.	12								Expect	9	
12							Avg.		121d	Culberts on	CT	9-0	62d	R	CA11	Expect	12								Avg.		120d
																Avg.		133d									
	January									February									March								
1	Merck	SGB	9-0	133d	R	CA3	JGR	1	156d	Return Mail	SMS	6-3	110d	R	CAFC		0		Bethune	RBG	5-4	91d	А	USDC	JGR	1	93d
2	Obduskey	SGB	9-0	72d	Α	CA10	CT	2	129d	Mission Prd.	EK	8-1	89d	R	CA1		1	97d	Smith	SMS	9-0	71d	R	CA6	CT	1	55d
3	Herrera	SMS	5-4	132d	R	ST	RBG	1	55d	Manhattan	BMK	5-4	112d	R	CA2	RBG	0		Cochise	CT	9-0	55d	Α	CA11	RBG	1	91d
4	Fourth Est.	RBG	9-0	55d	Α	CA11	SGB	2	103d	Haymond	NMG	5-4	120d	R	CA10	SGB	0		Flowers	BMK	7-2	93d	R	ST	SGB	1	87d
<b>5</b>	Hyatt	CT	5-4	124d	R	ST	SAA	1	161d	Mont	CT	5-4	97d	Α	CA6	SAA	1	113d	PDR	SGB	9-0	87d	R	CA4	SAA	1	91d
6	Thacker	EK	9-0	105d	R	CA11	SMS	1	132d	Am. Legion	SAA	7-2	113d	R	CA4		1		Dutra	SAA	6-3	91d	R	CA9	SMS	1	71d
7	Rimini	BMK	9-0	49d	R	CA9	EK	1	105d	U						EK	1	89d	Rucho	JGR	5-4	93d	R	USDC	EK	1	91d
8	Home Depot	CT	5-4	133d	Α	CA4	NMG	1	139d							NMG	1	120d		EK	9-0	91d	R	CAFC	NMG	0	
9	Allina	NMG	7-1	139d	Α	CADC	BMK	1	49d							BMK	1	112d							BMK	1	93d
	Knick	JGR				CA3	Tot.	11									6								Tot.	8	
11	Tenn. Wine	SAA	7-2	161d	Α	CA6	Expect	11								Expect	6								Expect	8	
12							Avg.		110d							Avg.		107d							Avg.		84d
	April						U			Summary Revers	al					0			Total						0		
	Brunetti	EK	6-3	70d	Α	CAFC	JGR	1	65d	Emmons	$\mathbf{PC}$	9-0	n/a	R	CA9				JGR	7	116d		Dismis	sed after	argument	1	
	Emulex					CA9	CT	1	55d	Hill	PC		n/a	R	CA6				CT	8	85d				e argument		
3	Parker	CT	9-0	55d	R	CA9	RBG	1	42d	Moore	PC		n/a	R	ST				RBG	6	71d				ter argument		
4	Kaestner Tr.	SMS				ST	SGB	2	50d	Rizo	PC		n/a	R	CA9				SGB	8	88d			ing next	0	1	
<b>5</b>	Davis	NMG			А	CA5	SAA	1	65d	Box	PC		n/a	R	CA7				SAA	7	132d			0			
6		SMS				CA2	SMS	2	65d										SMS	7	93d						
7	Food Mrkt.	NMG				CA8	EK	1	70d										EK	8	128d						
8	Fort Bend	RBG			А	CA5	NMG	2	66d										NMG	8	118d						
9	Commerce			65d		CA2	BMK	1	47d										BMK	7	100d						
	Mitchell	SAA				ST	Tot.	12											PC	6	1004						
	Rehaif	SGB				CA11		12											Cases disposed								
	Quarles	BMK				CA6	Avg.		59d										Expected	72							
	Taggart	SGB				CA9	8-		50 u										Percent Decided								
10	- ~55 ~ ~ ~	SGD	00	Iou	10	0110													Average time								
																			menage unit	1000							

#### Makeup of the Merits Docket

The following charts depict different characteristics of the cases that were released with merits opinions. These charts include information about cases disposed of with signed opinions, summary reversals or affirmances by an equally divided court.

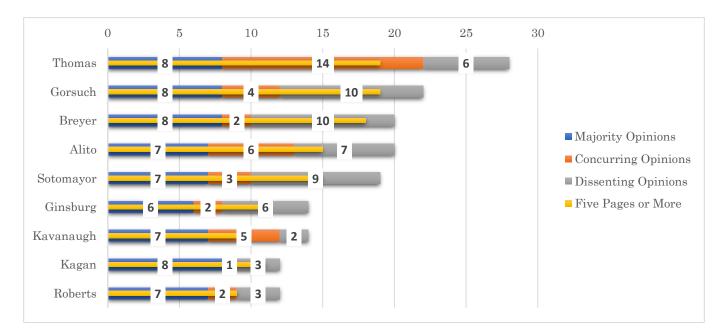


\* Technically, all paid and in forma pauperis cases have been on the same docket since 1971, with paid cases beginning each year with case number 1, and IFP cases beginning at number 5001. Original cases remain on a separate docket and follow a separate numbering convention. For more information on the dockets, see Eugene Gressman et al., "Supreme Court Practice" 55–56 (9th ed. 2007).

### **Total Opinion Authorship**

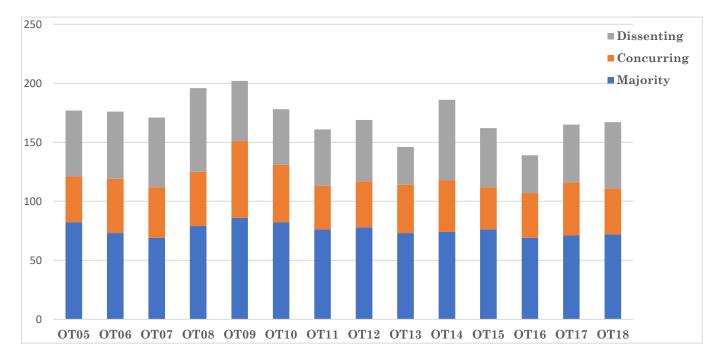
The number of opinions five pages or longer is included in parentheses and represented by the thicker bars in the chart below.

	Total Opinions	Majority Opinions	<b>Concurring Opinions</b>	<b>Dissenting Opinions</b>
Roberts	12 (9)	7 (7)	2 (0)	3 (2)
Thomas	28 (19)	8 (8)	14 (7)	6 (4)
Ginsburg	14 (11)	6 (6)	2 (1)	6 (4)
Breyer	20 (18)	8 (8)	2 (0)	10 (10)
Alito	20 (15)	7 (7)	6 (2)	7 (6)
Sotomayor	19 (15)	7 (7)	3 (2)	9 (7)
Kagan	12 (11)	8 (8)	1 (0)	3 (3)
Gorsuch	22 (19)	8 (8)	4 (3)	10 (8)
Kavanaugh	14 (9)	7 (7)	5(2)	2 (2)
Per Curiam	6 (5)	6 (5)	- (-)	- (-)



## **Total Opinions Over Time**

Term	Majority Opinions	<b>Concurring Opinions</b>	<b>Dissenting Opinions</b>	Total Opinions
OT05	82	39	56	177
OT06	73	46	57	176
OT07	69	43	59	171
OT08	79	46	71	196
ОТ09	86	65	51	202
OT10	82	49	47	178
OT11	76	37	48	161
OT12	78	39	52	169
OT13	73	41	32	146
OT14	74	44	68	186
OT15	76	36	50	162
OT16	69	38	32	139
OT17	71	45	49	165
OT18	72	39	56	167
Average (OT05-OT17)	76	44	52	171



### **Opinions Authored By Each Justice**

		Roberts	Thomas	Ginsburg	Breyer	Alito	Sotomayor	Kagan	Gorsuch	Kavanaugh	PC	
	1	Weyerhaeuser	Culbertson	Mt. Lemmon	Stitt	Preap	Nutraceutical	Madison	New Prime	Schein	Emmons	
Majority	2	Jam	Stokeling	Timbs	Cougar Den	Harrison	Garza	Sturgeon	Dawson	Rimini	Hill	
Opinions	3	Lamps Plus	Helsinn	Fourth Est.	Obduskey	Gamble	Herrera	Biestek	Bucklew	Air & Liquid	Moore	
	4	Nieves	Hyatt	BNSF Railway	Lorenzo	Am. Legion	Smith	Thacker	Allina	Apple	Rizo	
	5	Knick	Cochise	Fort Bend	Merck	Dutra	Return Mail	Mission Prd.	Va. Uranium	Quarles	Frank	
	6	Rucho	Home Depot	Bethune	Taggart	Tenn. Wine	McDonough	Gundy	Food Mrkt.	Manhattan	Box	
	7	Commerce	Mont		PDR	Mitchell	Kaestner Tr.	Brunetti	Davis	Flowers		
	8		Parker		Rehaif			Kisor	Haymond			72
	9	1										i
	10	1										
	11	i										ì
	12	i										
	13	i										
	14	1										
	15	1										i
	1	Moore	Timbs	New Prime	Am. Legion	Merck	Obduskey	Am. Legion	Timbs	Preap		
Concurring	2	Kisor	Preap	Va. Uranium	Haymond	Gundy	Sturgeon		Cougar Den	Bucklew		Ì
Opinions	3		Bucklew			Kaestner Tr.	Mission Prd.		Am. Legion	PDR		i
	4	i	Lamps Plus			Flowers			Kisor	Am. Legion		i
	5	i	Merck			Brunetti				Kisor		i
	6	i	Nieves			Commerce						i
	7	i	Box									i
	8	i i	Quarles									39
	9	1	Gamble									
	10	i	PDR									i i
	11	1	Am. Legion									i i
	12	i	Knick									
	13	1	Commerce									
	14	1	Mitchell									
	15		11110011011									i
												Ì
	15	Cougar Den	Garza	Lamps Plus	Jam	Moore	Stokeling	Lamps Plus	BNSF Railway	Cougar Den		_
	1	Cougar Den Va. Uranium	Garza Frank	Lamps Plus Nieves	Jam Preap	Moore Madison	Stokeling Biestek	Lamps Plus Knick	BNSF Railway Air & Liquid	Cougar Den Davis	_	
Dissenting	1 2	Va. Uranium	Frank	Nieves	Preap	Madison	Biestek	Knick	Air & Liquid	Cougar Den Davis		
Dissenting Opinions	1 2 3		Frank Harrison	Nieves Box	Preap Bucklew	Madison Herrera	Biestek Bucklew		Air & Liquid Biestek	-		
	1 2 3 4	Va. Uranium	Frank Harrison Lorenzo	Nieves Box Gamble	Preap Bucklew Lamps Plus	Madison Herrera Home Depot	Biestek Bucklew Lamps Plus	Knick	Air & Liquid Biestek Apple	-		
	$ \begin{array}{c c} 1 \\ 2 \\ 3 \\ 4 \\ 5 \end{array} $	Va. Uranium	Frank Harrison Lorenzo McDonough	Nieves Box Gamble Am. Legion	Preap Bucklew Lamps Plus Hyatt	Madison Herrera Home Depot Bethune	Biestek Bucklew Lamps Plus Nieves	Knick	Air & Liquid Biestek Apple Mission Prd.	-		
	1 2 3 4	Va. Uranium	Frank Harrison Lorenzo	Nieves Box Gamble	Preap Bucklew Lamps Plus Hyatt Allina	Madison Herrera Home Depot Bethune Rehaif	Biestek Bucklew Lamps Plus Nieves Mont	Knick	Air & Liquid Biestek Apple Mission Prd. Nieves	-		
	$ \begin{array}{c ccccccccccccccccccccccccccccccccccc$	Va. Uranium	Frank Harrison Lorenzo McDonough	Nieves Box Gamble Am. Legion	Preap Bucklew Lamps Plus Hyatt Allina Return Mail	Madison Herrera Home Depot Bethune	Biestek Bucklew Lamps Plus Nieves Mont Manhattan	Knick	Air & Liquid Biestek Apple Mission Prd. Nieves Gamble	-		
	$ \begin{array}{c ccccccccccccccccccccccccccccccccccc$	Va. Uranium	Frank Harrison Lorenzo McDonough	Nieves Box Gamble Am. Legion	Preap Bucklew Lamps Plus Hyatt Allina Return Mail Brunetti	Madison Herrera Home Depot Bethune Rehaif	Biestek Bucklew Lamps Plus Nieves Mont Manhattan Brunetti	Knick	Air & Liquid Biestek Apple Mission Prd. Nieves Gamble Gundy	-		56
	1 2 3 4 5 6 7 8 9	Va. Uranium	Frank Harrison Lorenzo McDonough	Nieves Box Gamble Am. Legion	Preap Bucklew Lamps Plus Hyatt Allina Return Mail Brunetti Food Mrkt.	Madison Herrera Home Depot Bethune Rehaif	Biestek Bucklew Lamps Plus Nieves Mont Manhattan	Knick	Air & Liquid Biestek Apple Mission Prd. Nieves Gamble Gundy Tenn. Wine	-		56
	$ \begin{array}{c ccccccccccccccccccccccccccccccccccc$	Va. Uranium	Frank Harrison Lorenzo McDonough	Nieves Box Gamble Am. Legion	Preap Bucklew Lamps Plus Hyatt Allina Return Mail Brunetti	Madison Herrera Home Depot Bethune Rehaif	Biestek Bucklew Lamps Plus Nieves Mont Manhattan Brunetti	Knick	Air & Liquid Biestek Apple Mission Prd. Nieves Gamble Gundy	-		56
	1 2 3 4 5 6 7 8 9 10 11	Va. Uranium	Frank Harrison Lorenzo McDonough	Nieves Box Gamble Am. Legion	Preap Bucklew Lamps Plus Hyatt Allina Return Mail Brunetti Food Mrkt.	Madison Herrera Home Depot Bethune Rehaif	Biestek Bucklew Lamps Plus Nieves Mont Manhattan Brunetti	Knick	Air & Liquid Biestek Apple Mission Prd. Nieves Gamble Gundy Tenn. Wine	-		56
	$ \begin{array}{c ccccccccccccccccccccccccccccccccccc$	Va. Uranium	Frank Harrison Lorenzo McDonough	Nieves Box Gamble Am. Legion	Preap Bucklew Lamps Plus Hyatt Allina Return Mail Brunetti Food Mrkt.	Madison Herrera Home Depot Bethune Rehaif	Biestek Bucklew Lamps Plus Nieves Mont Manhattan Brunetti	Knick	Air & Liquid Biestek Apple Mission Prd. Nieves Gamble Gundy Tenn. Wine	-		56
	1 2 3 4 5 6 7 8 9 10 11 12 13	Va. Uranium	Frank Harrison Lorenzo McDonough	Nieves Box Gamble Am. Legion	Preap Bucklew Lamps Plus Hyatt Allina Return Mail Brunetti Food Mrkt.	Madison Herrera Home Depot Bethune Rehaif	Biestek Bucklew Lamps Plus Nieves Mont Manhattan Brunetti	Knick	Air & Liquid Biestek Apple Mission Prd. Nieves Gamble Gundy Tenn. Wine	-		56
	$ \begin{array}{c ccccccccccccccccccccccccccccccccccc$	Va. Uranium	Frank Harrison Lorenzo McDonough	Nieves Box Gamble Am. Legion	Preap Bucklew Lamps Plus Hyatt Allina Return Mail Brunetti Food Mrkt.	Madison Herrera Home Depot Bethune Rehaif	Biestek Bucklew Lamps Plus Nieves Mont Manhattan Brunetti	Knick	Air & Liquid Biestek Apple Mission Prd. Nieves Gamble Gundy Tenn. Wine	-		56

### **Workload – Opinions Released Each Week**

October November December **February** March May June January April #1 #2 #3 #1 #2 #3 #1 #2 #3 #1 #2 #3 #1 #2 #3 #1 #2 #3 #1 #2 #3 #1 #2 #3 #2 #3 #4 Total #1 Majority 1 1 1 1 1 2 7 Concurring 2 JGR Dissenting 3 Total 2 4 12 Majority Concurring 14 2 CT Dissenting 6 28 Total 1 2 2 3 6 2 Majority Concurring RBG Dissenting 6 Total 14 2 1 Majority Concurring SGB Dissenting 10 1 Total 20 Majority Concurring SAA Dissenting 7 Total 6 20 2 Majority Concurring 3 SMS Dissenting 9 19 Total 1 2 2 Majority Concurring EK Dissenting 1 1 3 Total 1 3 12 Majority NMG Dissenting Concurring 10 2 Total 226 Majority Concurring BMK Dissenting

1

3

1

1

Total

The chart below demonstrates how many opinions were released by each justice during each opinion week.

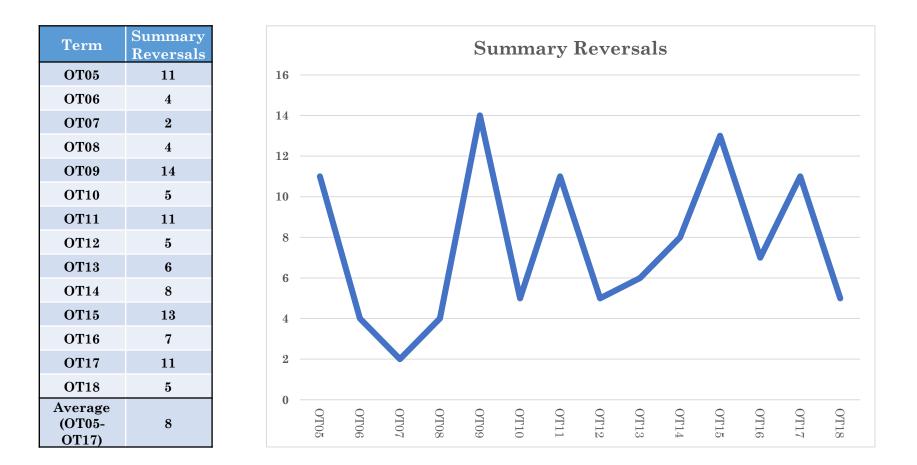
2

4

### Workload – Slip Pages Released Each Week

	ſ	0	ctob	er	No	vem	ber	De	ceml	ber	Ja	anua	ry	Fe	brua	ry	I	Marc <sup>1</sup>	h		Apri	1		May			Ju	ne		
		#1	#2	#3	#1	#2	#3	#1	#2	#3	#1		#3	#1	#2	#3	#1	#2	#3	#1	#2	#3	#1	#2	#3	#1	#2	#3	#4	Total
	Majority							15							16						13				16			23	63	146
ICD	Concurring													1															2	3
JGR	Dissenting																10											9	2	21
	Total							15						1	16		10				13				16			32	67	170
	Majority										0	19	0										97		11	19	15			97
	Concurring										5	10	5	13			6		2		2		41	6	24	10	2	29	19	103
СТ	Dissenting													10	18		3	20	-		-			Ū	21		-	45	10	86
	Total										9	13	9	13	18		9	20	2		2		27	6	35	13	17	74	19	286
	Majority					7								9		26										11		12		65
RBG	Concurring											2																14		16
<b>IIID</b> O	Dissenting											-		-							5				4			30	11	50
	Total					7						2		9		26					5				4	11		56	11	131
	Majority									9							32	13						17		11		18		100
COD	Concurring									U								10								**		3	3	6
SGB	Dissenting														17		17		18		9		13			18	8		36	136
	Total									9					17		49	13	18		9		13	17		29	8	21	39	242
	Majority																26	17										62	73	178
SAA	Concurring																							6				7	22	29
	Dissenting				_	_								3	13					_	_			19	26			31	25	117
	Total													3	13		26	17						25	26			100	120	324
	Majority														24									22	16		18	31		111
CILC	Concurring																3	12						2						17
SMS	Dissenting											19							8		3				14	14		20	37	115
	Total											19			24		3	12	8		3			24	30	14	18	20	37	243
	Majority														18			30	11			11		17				18	40	145
EK	Concurring Dissenting																				14							2 19	33	2 66
	Total														18			30	11		14	11		17				39	73	213
	10181														10			30	11		14	11		11				00	10	210
	Majority											15		8					31							17		17	60	148
NMG	Concurring													1			11											11	42	65
INIMO	Dissenting															9	9		9				11	2	9			58	16	123
	Total											15		9		9	20		40				11	2	9	17		86	118	337
	Majority										9					19	11						14				10	47		102
	Concurring										0					12	2		2				14				10	47 24	2	26
BMK	Dissenting																6		4									24	35	41
	Total										8					12	20		2				14				10	71	37	169
	Iotui										Ű								-								10	••	υ.	100

### **Summary Reversals**



## **Majority Opinion Authorship**

	Total	9-0	8-1	7-2	6-3	5-4	Average Majority
Roberts	7	1	1	-	1	4	6.1
Thomas	8	4	-	-	-	4	7
Ginsburg	6	4	-	1	-	1	8
Breyer	8	5	-	2	-	1	8
Alito	7	-	1	3	1	2	6.4
Sotomayor	7	3	-	-	3	1	7.1
Kagan	8	3	1	-	2	2	7.1
Gorsuch	8	2	1	-	2	3	6.6
Kavanaugh	7	3	-	1	1	2	7.1
	66	25	4	7	10	20	7.1

#### Majority Opinions Authored

#### Authorship as a Percentage of Similar Opinions

	9-0	8-1	7-2	6-3	5-4
Roberts	4%	25%	-	10%	20%
Thomas	16%	-	-	-	20%
Ginsburg	16%	-	14%	-	5%
Breyer	20%	-	29%	-	5%
Alito	-	25%	43%	10%	10%
Sotomayor	12%	-	-	30%	5%
Kagan	12%	25%	-	20%	10%
Gorsuch	8%	25%	-	20%	15%
Kavanaugh	12%	-	14%	10%	10%

Percentage of Majority Opinions Decided with Unanimous Judgment							
Ginsburg	66.67%						
Breyer	62.5%						
Thomas	50%						
Sotomayor	42.86%						
Kavanaugh	42.86%						
Kagan	37.5%						
Gorsuch	25%						
Roberts	14%						
Alito	0%						

Average Days Between Argument and Opinion							
Alito	132d						
Kagan	128d						
Gorsuch	118d						
Roberts	116d						
Kavanaugh	100d						
Sotomayor	93d						
Breyer	88d						
Thomas	85d						
Ginsburg	71d						

## **Strength of the Majority**

Argument Sitting	Decided	9-0	8-1	7-2	6-3	5-4	Average Majority
October	9	4			1	4	6.89
November	12	3	3	1	2	3	7.08
December	9	4		2	2	1	7.44
January	10	5	1			4	7.27
February	5		1	1	1	2	6
March	8	4		1	1	2	7.38
April	12	5		1	3	3	7.08
Summary Reversal	5	3		1	1		8

Number of Opinions Per Case
2
3.67
2.44
1.9
3.17
2.29
2.25
2.33

Solo Dissents							
Justice	Total (OT18)	Average* (OT05-OT17)					
Breyer	2	.28					
Thomas	2	2.1					
Gorsuch	1	.5					
Alito	-	.62					
Sotomayor	-	.89					
Kagan	-	0					
Roberts	-	0					
Kavanaugh	-	0					

\* Averages consider only the terms during which a justice served on the court. Chief Justice Roberts and Justice Kagan have never filed a lone dissenting vote.

	•				
Cases Affirmed by					
an Equ					
Divided	Court				
Term	Total				
OT05	0				
ОТ06	0				
ОТ07	2				
ОТ08	0				
ОТ09	0				
OT10	2				
OT11	0				
OT12	0				
OT13	0				
<b>OT14</b>	0				
OT15	4				
OT16	0				
OT17	1				
OT18	0				
Average (OT05- OT17)	0.7				

Term Recusals					
Justice	Total				
Kavanaugh	8				

## Unanimity

To take a closer look at unanimity at the court, we created three distinct measures of unanimity. The measures of unanimity are defined as follows:

**Measure #1**: When all justices simply voted for the same judgment - i.e., whether to affirm or reverse the judgment below. This is the broadest measure of unanimity because it allows for justices to write separate opinions - and sometimes even conflicting ones - as long as each justice voted to affirm or reverse the decision below.

Measure #2: When all justices joined some part of the same majority opinion, but one or more justices (1) wrote separately to state an individual position or (2) did not join the majority opinion in full.

**Measure #3**: When all justices joined a single majority opinion in full, without any justices writing separate concurring opinions. This is the narrowest measure of unanimity because it requires that the justices agree in full and without any written reservations or additions.

	Measure #3	All Justices in Total Agreement	19	26.64%
	Measure #2	All Justices Join the Majority Opinion	24	33.33%
	Measure #1	All Justices Vote For the Same Judgment	28	38.89%
	Divided	Justices Disagree On Whether To Affirm, Reverse, Or Vacate The Decision Below	44	61.11%

\* Note that Measure #2 incorporates the cases captured in Measure #1, just as Measure #3 captures those cases included in Measures #1 and #2. For more information on our measures of unanimity, see Kedar S. Bhatia, A Few Notes On Unanimity, SCOTUSblog (July 10, 2014 10:40 AM), <a href="http://www.scotusblog.com/2014/07/a-few-notes-on-unanimity/">http://www.scotusblog.com/2014/07/a-few-notes-on-unanimity/</a>>.

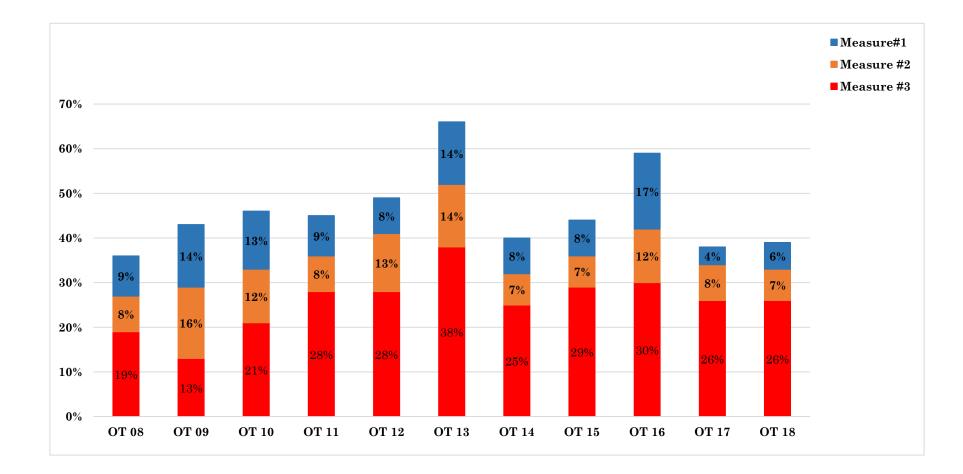
## Unanimity

To take a closer look at unanimity at the court, we created three distinct measures of unanimity. The measures of unanimity are defined as follows:

**Measure #1**: When all justices simply voted for the same judgment – i.e., whether to affirm or reverse the judgment below. This is the broadest measure of unanimity because it allows for justices to write separate opinions – and sometimes even conflicting ones – as long as each justice voted to affirm or reverse the decision below.

Measure #2: When all justices joined some part of the same majority opinion, but one or more justices (1) wrote separately to state an individual position or (2) did not join the majority opinion in full.

Measure #3: When all justices joined a single majority opinion in full, without any justices writing separate concurring opinions. This is the narrowest measure of unanimity because it requires that the justices agree in full and without any written reservations or additions.



#### **Frequency in the Majority**

The following charts measure how frequently each justice has voted with the majority during October Term 2018. The charts include summary reversals but do not include cases that were dismissed.

All Cases										
Justice	Votes	Frequency	Frequency in Majority		OT16	OT15	<b>OT14</b>	OT13	OT12	OT11
Roberts	72	61	85%	93%	93%	92%	80%	92%	86%	92%
Thomas	72	54	75%	81%	82%	72%	61%	88%	79%	86%
Ginsburg	72	54	75%	73%	85%	88%	86%	85%	79%	70%
Breyer	72	55	76%	73%	90%	94%	92%	88%	83%	76%
Alito	72	59	82%	79%	86%	84%	72%	88%	79%	83%
Sotomayor	72	54	75%	68%	90%	83%	89%	82%	79%	80%
Kagan	72	59	82%	74%	93%	95%	85%	92%	81%	82%
Gorsuch	72	54	75%	85%	82%	-	-	-	-	
Kavanaugh	64	58	91%	-	-	-	-	-	-	

Divided Cases										
Justice	Votes	Frequency in Majority		OT17	OT16	OT15	<b>OT</b> 14	OT13	OT12	OT11
Roberts	44	33	75%	89%	83%	84%	66%	76%	73%	86%
Thomas	44	26	59%	69%	57%	49%	34%	64%	60%	74%
Ginsburg	44	26	59%	56%	63%	78%	77%	56%	60%	45%
Breyer	44	27	61%	56%	77%	89%	86%	64%	67%	57%
Alito	44	31	70%	67%	67%	70%	52%	63%	59%	69%
Sotomayor	44	26	59%	49%	76%	68%	82%	46%	59%	64%
Kagan	44	31	70%	59%	83%	91%	75%	75%	63%	67%
Gorsuch	44	26	59%	75%	63%	-	-	-	-	-
Kavanaugh	39	33	85%	-	-	-	-	-	-	-

#### **5-4 Cases**

Alignment of the Majority									
	Majority		20		Cases				
Roberts, Thor	nas, Alito, Gorsuch, Kavar	naugh	8	Preap, Bucklew, Lamps Plus, Hyatt, Manhattan, Knick, Rucho, Commer					
Ginsburg, Bre	eyer, Sotomayor, Kagan, G	orsuch	4	Cougar Den, Herrera, D	avis, Haymond				
Roberts, Thomas, Ginsburg, Alito, Kavanaugh 1 Mont									
Roberts, Thor	nas, Breyer, Alito, Kavana	lugh	1	Mitchell					
Roberts, Gins	burg, Breyer, Sotomayor, I	Kagan	1	Madison					
Thomas, Gins	burg, Breyer, Sotomayor,	Kagan	1	Home Depot					
Thomas, Gins	burg, Sotomayor, Kagan, G	Gorsuch	1	Bethune					
Thomas, Brey	er, Alito, Gorsuch, Kavana	augh	1	Stokeling					
Ginsburg, Bre	eyer, Alito, Sotomayor, Kag	gan	1	Gundy					
Ginsburg, Bre	eyer, Sotomayor, Kagan, K	lavanaugh	1	Apple					
Torres	Number of 5-4	Percentage of	Percentage o	of Conservative Victory *	Conservative Victory	Number of			

Term	Number of 5-4 Opinions	Percentage of Total Opinions	Percentage of 5-4 Split Ideological *	Victory * (Percentage of Ideological)	Conservative Victory (Percentage of All 5-4)	Number of Different Alignments
OT05	11	12%	73%	53%	45%	7
OT06	24	33%	79%	68%	54%	6
ОТ07	12	17%	67%	50%	33%	6
OT08	23	29%	70%	69%	48%	7
ОТ09	16	19%	69%	73%	50%	7
OT10	16	20%	88%	71%	63%	4
OT11	15	20%	67%	50%	33%	7
<b>OT12</b>	23	29%	70%	63%	43%	7
<b>OT13</b>	10	14%	60%	67%	40%	7
<b>OT14</b>	19	26%	68%	38%	26%	7
OT15	4	5%	100%	25%	25%	2
OT16	7	10%	86%	33%	29%	3
OT17	19	26%	74%	100%	74%	5
OT18	20	28%	80%	50%	40%	10
Average	16	21%	75%	58%	43%	6

\* For the purposes of this chart, a "Conservative Victory" occurs whenever the majority consists of Chief Justice Roberts and Justices Thomas, Alito, Gorsuch and Kavanaugh. A "Liberal Victory" occurs whenever the majority consists of Justices Ginsburg, Breyer, Sotomayor, Kagan and one conservative. An ideological split occurs with either of these two types of victories.

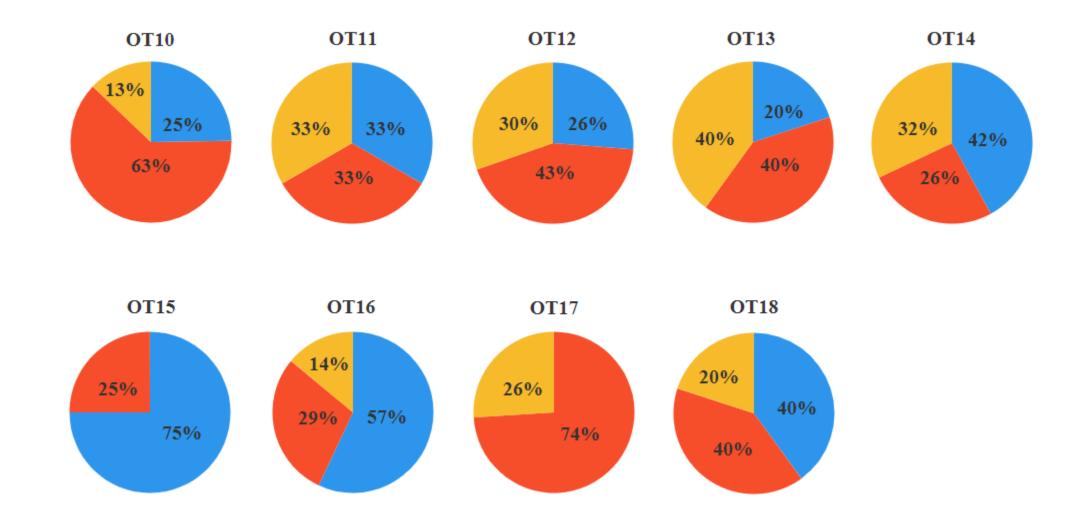
# **5-4 Cases**

	Membership in a 5-4 Majority										
Justice	Cases Decided		aency in jority	<b>OT17</b>	<b>OT16</b>	<b>OT15</b>	<b>OT</b> 14	<b>OT13</b>	OT12	<b>OT11</b>	OT10
Gorsuch	20	14	70%	84%	67%	-	-	-	-	-	-
Kavanaugh	18	12	67%	-	-	-	-	-	-	-	-
Thomas	20	13	65%	79%	43%	25%	37%	50%	65%	67%	75%
Alito	20	12	60%	79%	29%	25%	47%	60%	57%	60%	63%
Roberts	20	11	55%	89%	29%	25%	53%	70%	61%	67%	63%
Ginsburg	20	10	50%	26%	71%	75%	63%	40%	43%	33%	38%
Breyer	20	10	50%	21%	71%	75%	74%	50%	48%	47%	31%
Sotomayor	20	9	45%	21%	71%	75%	68%	30%	39%	47%	38%
Kagan	20	9	45%	17%	71%	50%	53%	50%	43%	40%	38%

	5-4 Majority Opinion Authorship *											
Justice	Cases Decided	Frequency in the Majority	Opinions	Frequency as Author	OT17	<b>OT16</b>	<b>OT</b> 15	OT14	<b>OT13</b>	OT12	<b>OT</b> 11	OT10
Roberts	20	11	4	20%	12%	0%	0%	20%	14%	14%	10%	30%
Thomas	20	13	4	20%	20%	33%	0%	0%	20%	13%	0%	33%
Gorsuch	20	14	3	15%	31%	0%	-	-	-	-	-	-
Alito	20	12	2	10%	27%	0%	100%	33%	33%	46%	33%	0%
Kagan	20	9	2	10%	33%	20%	0%	10%	60%	10%	17%	0%
Kavanaugh	18	16	2	11%	-	-	-	-	-	-	-	-
Breyer	20	11	1	5%	25%	20%	33%	21%	0%	18%	43%	20%
Ginsburg	20	10	1	5%	20%	20%	0%	25%	0%	10%	0%	33%
Sotomayor	20	9	1	5%	0%	0%	0%	15%	0%	22%	29%	17%

\* These percentages consider how often a justice writes the majority opinion when that justice is in the majority.

**5-4 Cases** 



\*For OT10 through OT17, a victorious conservative majority (in red) includes Kennedy, Roberts, Scalia/Gorsuch, Thomas and Alito. A victorious liberal majority (in blue) includes Kennedy, Ginsburg, Breyer, Sotomayor and Kagan. Different majorities are marked in yellow.

\*\*For OT 18, a victorious conservative majority (in red) includes Roberts, Thomas, Alito, Gorsuch and Kavanaugh. A victorious liberal majority (in blue) includes Ginsburg, Breyer, Sotomayor, Kagan and one other justice. Different majorities are marked in yellow.

# **Majority Opinion Distribution**

For each case decided with a merits opinion, the author of the majority opinion is selected by the most senior justice who votes with the majority. For example, in *Herrera v. Wyoming*, a 5-4 decision in which Justices Ginsburg, Breyer, Sotomayor, Kagan and Gorsuch voted in the majority, Justice Ginsburg (the most senior justice in the majority) assigned authorship duties to Justice Sotomayor (the author of the majority opinion). The tables below demonstrate how the five most senior justices on the court assigned majority opinions during OT18 when they had the chance. For unanimous cases we have showed only statistics for Chief Justice Roberts because he is always the most senior justice in the majority for unanimous opinions.

				Una	nimous C	Cases			
	Roberts	Thomas	Ginsburg	Breyer	Alito	Sotomayor	Kagan	Gorsuch	Kavanaugh
Roberts (25)	1	4	4	5	0	3	3	2	3

		5-4 Cases								
	Roberts	Thomas	Ginsburg	Breyer	Alito	Sotomayor	Kagan	Gorsuch	Kavanaugh	
Roberts (11)	4	2	0	0	2		1	1	1	
	Thomas (3)	2	1	0	0	0	0	0	0	
		Ginsburg (6)	0	1	0	1	1	2	1	
			Breyer (0)	0	0	0	0	0	0	
				Alito (0)	0	0	0	0	0	

## **Justice Agreement – All Cases**

	Thomas	Ginsburg	Breyer	Alito	Sotomayor	Kagan	Gorsuch	Kavanaugh	Total
	37 51%	39 54%	44 61%	58 81%	38 53%	45 63%	42 58%	50 78%	
Roberts	49 68%	44 61%	48 67%	62 86%	44 61%	49 68%	45 63%	58 91%	
	55 76%	45 63%	50 69%	64 89%	47 65%	50 69%	49 68%	60 94%	72
	17 24%	27 37%	22 31%	8 11%	25 35%	22 31%	23 32%	4 6%	
		28 39%	27 38%	42 58%	25 35%	33 46%	47 65%	37 58%	
	Thomas	32 44%	32 44%	56 78%	31 43%	38 53%	57 79%	46 72%	
		36 50%	37 51%	61 85%	36 50%	43 60%	58 81%	51 80%	72
		36 50%	35 49%	11 15%	36 50%	29 40%	14 19%	13 20%	
			53 74%	32 44%	58 81%	59 82%	34 47%	35 55%	
		Ginsburg	57 79%	37 51%	63 88%	62 86%	38 53%	36 56%	
			59 82%	41 57%	67 93%	63 88%	45 63%	40 63%	72
			13 18%	31 43%	5 7%	9 12%	27 37%	24 37%	
				39 54%	53 74%	58 81%	32 44%	41 64%	
			Breyer	42 58%	59 82%	61 85%	34 47%	42 66%	
				46 64%	61 85%	62 86%	39 54%	45 70%	72
				26 36%	11 15%	10 14%	33 46%	19 30%	
					31 43%	38 53%	44 61%	49 77%	
				Alito	36 50%	42 58%	51 71%	58 91%	
					41 57%	46 64%	53 74%	58 91%	72
					31 43%	26 36%	19 26%	6 9%	
						57 79%	32 44%	32 50%	
	Key				Sotomayor	62 86%	37 51%	35 55%	
	<b>Fully Agree</b>					63 88%	45 63%	41 64%	72
I	Agree in Full or Pa	rt				9 12%	27 37%	23 36%	
Agree in 1	Full, Part, or Judg	ment Only					39 54%	39 61%	
D	bisagree in Judgme	ent				Kagan	41 57%	41 64%	
	5 5					0	47 65%	45 70%	72
							25 35%	19 30%	
								36 56%	
							Gorsuch	43 67%	
								45 70%	72
								19 30%	-

### **Justice Agreement – Divided Cases**

	Thomas	Ginsburg	Breyer	Alito	Sotomayor	Kagan	Gorsuch	Kavanaugh	Total
	15 34%	16 36%	19 43%	32 73%	16 36%	20 45%	18 41%	28 72%	
Roberts	25 57%	17 39%	21 48%	36 82%	18 41%	22 50%	20 45%	35 90%	
	27 61%	17 39%	22 50%	36 82%	19 43%	22 50%	21 48%	35 90%	44
	17 39%	27 61%	22 50%	8 18%	25 57%	22 50%	23 52%	4 10%	
		7 16%	4 9%	20 45%	5 11%	10 23%	24 55%	17 44%	
	Thomas	7 16%	7 16%	31 70%	7 16%	13 30%	30 68%	24 62%	
		8 18%	9 20%	33 75%	8 18%	15  34%	30 68%	26 67%	44
		36 82%	35 80%	11 25%	36 82%	29 66%	14 32%	13 33%	
			27 61%	10 23%	33 75%	33 75%	12 27%	14 36%	
		Ginsburg	29 66%	12 27%	36 82%	34 77%	12 27%	14 36%	
			31 70%	13 30%	39 89%	35 80%	17 39%	15 38%	44
			13 30%	31 70%	5 11%	9 20%	27 61%	24 62%	
				15  34%	28 64%	30 68%	8 18%	19 49%	
			Breyer	17 39%	32 73%	33 75%	8 18%	20 51%	
				18 41%	33 75%	34 77%	11  25%	20 51%	44
				26 59%	11 25%	10 23%	33 75%	19 49%	
					10  23%	14 32%	20  45%	26 - 67%	
				Alito	12  27%	17 39%	24 55%	33 85%	
					13 30%	18 41%	25 57%	33 85%	44
					31 70%	26 59%	19 43%	6 15%	
						35 80%	17  39%	16 41%	
	Key				Sotomayor	32 73%	11  25%	13 33%	
	Fully Agree					35 80%	12 27%	14 36%	44
L	Agree in Full or Pa	ırt				9 20%	27 61%	23 59%	
Agree in	Full, Part, or Judg	ment Only					15 34%	17  44%	
D	Disagree in Judgme	ent				Kagan	15 34%	19 49%	
	5						19 43%	20 51%	44
							25 57%	19 49%	
								16 41%	
							Gorsuch	19 49%	
								20 51%	44

19 49%

### Justice Agreement – 5-4 Cases

	Thomas	Ginsburg	Breyer	Alito	Sotomayor	Kagan	Gorsuch	Kavanaugh	Total
	8 40%	3 15%	3 15%	14 70%	2 10%	2 10%	9 45%	11 61%	
Roberts	15 75%	3 15%	3 15%	17 85%	2 10%	2 10%	11 55%	16 89%	
	16 80%	3 15%	3 15%	17 85%	2 10%	2 10%	11 55%	16 89%	20
	4 20%	17 85%	17 85%	3 15%	18 90%	18 90%	9 45%	2 11%	
		3 15%	2 10%	10 50%	2 10%	2 10%	10 50%	10 56%	
	Thomas	3 15%	2 10%	16 80%	2 10%	2 10%	13 65%	14 78%	
		3 15%	3 15%	17 85%	2 10%	2 10%	13 65%	15 83%	20
		17 85%	17 85%	3 15%	18 90%	18 90%	7 35%	3 17%	
			12 60%	1 5%	16 80%	17 85%	5 25%	2 11%	
		Ginsburg	14 70%	1 5%	18 90%	18 90%	5 25%	2 11%	
			16 80%	2 10%	18 90%	19 95%	7 35%	2 11%	20
			4 20%	18 90%	2 10%	1 5%	13 65%	16 89%	
				3 15%	14 70%	14 70%	4 20%	4 22%	
			Breyer	3 15%	16 80%	16 80%	4 20%	4 22%	
				4 20%	17 85%	17 85%	6 30%	4 22%	20
				16 80%	3 15%	3 15%	14 70%	14 78%	
					0 0%	0 0%	10 50%	13 72%	
				Alito	0 0%	0 0%	12 60%	17 94%	
					1 5%	1 5%	12 60%	17 94%	20
					19 95%	19 95%	8 40%	1 6%	
						18 90%	5 25%	1 6%	
	Key				Sotomayor	20 100%	5 25%	1 6%	
	Fully Agree					20 100%	7 35%	1 6%	20
	Agree in Full or Pa	ırt				0 0%	13 65%	17 94%	
Agree in	n Full, Part, or Judg	ment Only					$5 \ 25\%$	1 6%	
	Disagree in Judgme	ent				Kagan	5 25%	1 6%	
							7 35%	1 6%	20
							13 65%	17 94%	
								7 39%	
							Gorsuch	10 56%	
								10 56%	20

8 44%

## Justice Agreement – Highs and Lows

		Highest Agreeme	nt		Lowest Agreement	
	1	Roberts - Kavanaugh	93.8%	1	Thomas - Ginsburg	50.0%
	2	Ginsburg - Sotomayor	93.1%	2	Thomas - Sotomayor	50.0%
	3	Alito - Kavanaugh	90.6%	3	Thomas - Breyer	51.4%
	4	Roberts - Alito	88.9%	4	Breyer - Gorsuch	54.2%
All Cases	5	Ginsburg - Kagan	87.5%	<b>5</b>	Ginsburg - Alito	56.9%
All Cases	6	Sotomayor - Kagan	87.5%	6	Alito - Sotomayor	56.9%
	7	Breyer - Kagan	86.1%	7	Thomas - Kagan	59.7%
	8	Thomas - Alito	84.7%	8	Roberts - Ginsburg	62.5%
	9	Breyer - Sotomayor	84.7%	9	Ginsburg - Gorsuch	62.5%
	10	Ginsburg - Breyer	81.9%	10	Ginsburg - Kavanaugh	62.5%
	1	Roberts - Kavanaugh	89.7%	1	Thomas - Ginsburg	18.2%
	2	Ginsburg - Sotomayor	88.6%	2	Thomas - Sotomayor	18.2%
	3	Alito - Kavanaugh	84.6%	3	Thomas - Breyer	20.5%
	4	Roberts - Alito	81.8%	4	Breyer - Gorsuch	25.0%
Divided Cases	<b>5</b>	Ginsburg - Kagan	79.5%	<b>5</b>	Ginsburg - Alito	29.5%
Divided Cases	6	Sotomayor - Kagan	79.5%	6	Alito - Sotomayor	29.5%
	7	Breyer - Kagan	77.3%	$\overline{7}$	Thomas - Kagan	34.1%
	8	Thomas - Alito	75.0%	8	Ginsburg - Kavanaugh	38.5%
	9	Breyer - Sotomayor	75.0%	9	Roberts - Ginsburg	38.6%
	10	Ginsburg - Breyer	70.5%	10	Ginsburg - Gorsuch	38.6%
	1	Sotomayor - Kagan	100.0%	1	Alito - Sotomayor	5.0%
	2	Ginsburg - Kagan	95.0%	2	Alito - Kagan	5.0%
	3	Alito - Kavanaugh	94.4%	3	Sotomayor - Kavanaugh	5.6%
	4	Ginsburg - Sotomayor	90.0%	4	Kagan - Kavanaugh	5.6%
5-4 Cases	5	Roberts - Kavanaugh	88.9%	5	Roberts - Sotomayor	10.0%
J-4 Cases	6	Roberts - Alito	85.0%	6	Roberts - Kagan	10.0%
	7	Thomas - Alito	85.0%	7	Thomas - Sotomayor	10.0%
	8	Breyer - Sotomayor	85.0%	8	Thomas - Kagan	10.0%
	9	Breyer - Kagan	85.0%	9	Ginsburg - Alito	10.0%
	10	Thomas - Kavanaugh	83.3%	10	Ginsburg - Kavanaugh	11.1%

### **Time Between Oral Argument and Opinion**

Argued	Avg.	Total	Remain
October	121d	9	-
November	133d	12	-
December	120d	9	-
January	110d	11	-
February	107d	6	-
March	84d	8	-
April	59d	12	-
Overall	105d	67	0

Average	105d
Median	97d

Shortest	Mt. Lemmon	36d
Longest	Gundy	261d

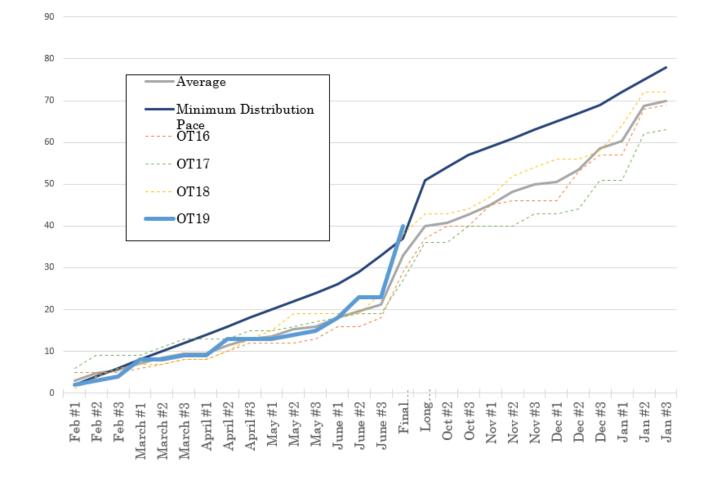
Aver	ages
OT05	79d
ОТ06	96d
ОТ07	94d
ОТ08	94d
ОТ09	109d
OT10	106d
OT11	97d
OT12	95d
OT13	94d
OT14	95d
OT15	95d
OT16	92d
OT17	109d

	Rank	Case	Days	Author	Vote	Argued	Decided
	1	Mt. Lemmon	36d	Ginsburg	8-0	October 1,2018	November 6,2018
	2	Taggart	40d	Breyer	9-0	April 24,2019	June 3,2019
	3	Fort Bend	42d	Ginsburg	9-0	April 22,2019	June 3,2019
	4	Quarles	47d	Kavanaugh	9-0	April 24,2019	June 10,2019
Shortest	5	Rimini Street	49d	Kavanaugh	9-0	January 14,2019	March 4,2019
Shortest	6	Helsinn	52d	Thomas	9-0	December 4,2018	January 25,2019
	7	Fourth Est.	55d	Ginsburg	9-0	January 8,2019	March 4,2019
	8	Cochise	55d	Thomas	9-0	March 19,2019	May 13,2019
	9	Parker	55d	Thomas	9-0	April 16,2019	June 10,2019
	10	Weyerhaeuser	57d	Roberts	8-0	October 1,2018	November 27,2018
			_				
	Rank	Case	Days	Author	Vote	Argued	Decided
	1	Gundy	261d	Kagan	5-3	October 2,2018	June 20,2019
	2	Va. Uranium	224d	Gorsuch	6-3	November 5,2018	June 17,2019
	3	Gamble	194d	Alito	7-2	December 5,2018	June 17,2019
	4	Nieves	183d	Roberts	6-3	November 26,2018	May 28,2019
Longest	5	Lamps Plus	177d	Roberts	5-4	October 29,2018	April 24,2019
	6	Apple	168d	Kavanaugh	5-4	November 26,2018	May 13,2019
	7	Tenn. Wine	161d	Alito	7-2	January 16,2019	June 26,2019
	8	Preap	160d	Alito	5-4	October 10,2018	March 19,2019
	9	Air & Liquid	160d	Kavanaugh	6-3	October 10,2018	March 19,2019
	10	Knick	156d	Roberts	5-4	January 16,2019	June 21,2019

	0-30 days	30-59	60-89	90-119	120-149	150-179	180-209	210-239	More than 240
OT15	1	17	16	19	5	3	6	0	0
OT16	0	16	21	11	6	5	2	1	0
OT17	1	8	18	12	10	5	4	1	1
<b>OT18</b>	0	11	16	17	13	6	2	1	1

#### **Pace of Grants**

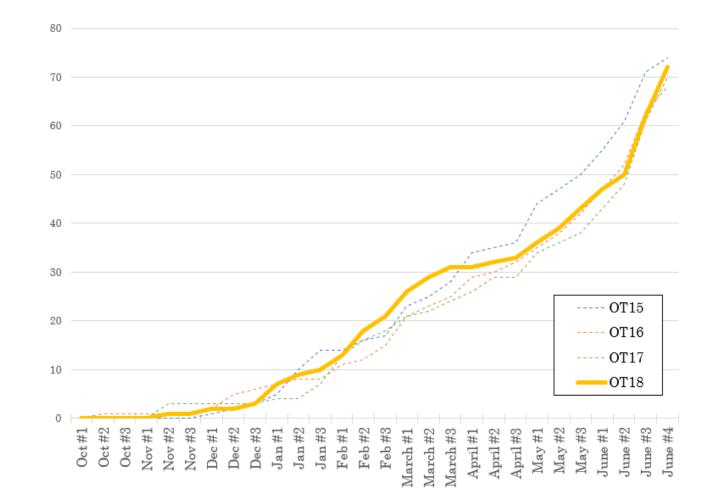
The following chart plots the pace at which the court fills its merits docket for a given term. Each date marker represents the conference within a given sitting. For instance, Feb #3 is the third February conference, which, during OT18, took place on March 1, 2019. Categorizing grants by their conference within a given sitting ensures more accurate cross-term comparisons.



\* The Minimum Distribution Pace presented in this chart reflects the number of petitions that must be granted to fill the court's docket for oral argument while giving the litigants in each case a complete or near-complete briefing schedule. The pace also reflects the number of petitions raised at each conference and other factors affecting the certiorari process.

#### **Pace of Opinions**

The following chart plots the pace at which the court releases merits opinions throughout the term, beginning in October and ending in June. This chart includes both opinions released after full briefing and summary reversals. Here, as in the Pace of Grants chart, cases are categorized by their release within a given sitting, rather than by calendar month. For example, the opinions for Feb #3 of OT18 were actually released on March 4, 2019.



# **Grants Per Conference**

					0	cto	ber	Te	rm										
	<b>'</b> 06	'07	<b>'0</b> 8	<b>'</b> 09	'10	'11	'12	'13	<b>'</b> 14	<b>'</b> 15	'16	'17	'18	'19		rage 5-OT18)	Range (OT06-OT18)	Calendar Weeks Covered	Grants Per Weeks Covered (OT06-OT18)
Feb #1	4	2	8	9	3	7	6	4	0	1	5	6	1	2	4.3		0-9	4	1.1
Feb #2	0	3	3	1	1	0	0	2	5	2	0	3	3	1	1.8	6.9	0-5	1	1.8
Feb #3	1	0	0	1	3	1	0	1	1	1	0	0	2	1	0.8		0-3	1	0.8
March #1	0	0	8	0	4	2	2	3	1	2	1	0	1	4	1.8		0-8	2	0.9
March #2	1	2	2	1	0	1	1	2	1	3	1	2	0	0	1.3	4.2	0-3	1	1.3
March #3	1	0	2	1	0	2	2	1	1	0	1	2	1	1	1.1		0-2	1	1.1
April #1	3	0	2	3	4	1	1	2	3	0	0	0	0	0	1.5		0-4	2	0.7
April #2	0	1	2	3	2	0	0	1	2	2	2	0	2	4	1.3	4.3	0-3	1	1.3
April #3	1	1	0	4	0	2	1	1	2	1	2	2	3	0	1.5		0-4	1	1.5
May #1	4	0	1	4	1	1	0	1	1	1	0	0	2	0	1.2		0-4	2	0.6
May #2	0	3	0	1	5	1	1	<b>5</b>	1	3	0	1	4	1	1.9	4.2	0-5	1	1.9
May #3	1	4	0	1	1	1	1	2	1	0	1	1	0	1	1.1		0-4	1	1.1
June #1	4	1	0	2	0	2	1	2	0	3	3	1	0	3	1.5		0-4	1	1.5
June #2	1	3	3	4	4	4	2	1	2	2	0	1	0	5	2.1	15.9	0-4	1	2.5
June #3	2	1	3	3	3	4	1	4	3	1	2	0	<b>5</b>	0	2.5	10.9	0-5	1	2.6
June #4	5	5	9	7	7	13	10	12	13	9	11	8	14	17	9.9		5-14	1	8.7
<b>Oct #1</b>	9	17	10	11	13	7	9	8	12	13	8	9	<b>5</b>		10.1		5-17	13	0.8
<b>Oct #2</b>	2	0	1	5	7	2	7	2	0	0	3	0	0		2.2	14.2	0-7	2	1.5
<b>Oct #3</b>	1	2	1	2	1	4	1	2	3	3	0	4	1		1.9		0-4	1	2.2
Nov #1	4	2	2	3	5	1	4	1	0	1	<b>5</b>	0	3		2.4	ļ	0-5	2	1.4
Nov #2	2	1	1	0	0	<b>5</b>	1	0	4	7	1	0	5		2.1	6.5	0-7	1	1.8
Nov #3	0	1	5	1	2	3	4	2	2	2	0	3	2		2.1		0-5	1	2.1
Dec #1	0	3	2	3	3	4	3	4	2	0	0	0	2		2.0		0-4	1	2.1
<b>Dec #2</b>	3	3	2	2	2	1	2	1	3	4	7	1	0		2.4	8.5	1-7	2	1.2
<b>Dec #3</b>	5	6	2	3	3	5	5	2	3	7	4	7	2		4.2		2-7	1	3.8
Jan #1	7	6	4	1	5	1	3	8	0	1	0	0	6		3.2		0-8	4	0.8
Jan #2	4	4	6	5	0	0	6	3	6	4	11	11	8		5.2	9.8	0-11	1	4.3
Jan #3	7	2	0	0	0	1	2	0	1	3	1	1	0		1.4		0-7	1	1.5
Total	72	73	79	81	79	76	76	77	73	76	69	63	72	40	7	74.3	63-81	52	1.4

# **Opinions Per Week**

						Octobe	r Term	1						Averag	-	Range
	'06	'07	<b>'08</b>	<b>'</b> 09	'10	'11	'12	'13	'14	'15	'16	'17	'18	(OT 06-O	T17)	(OT06-OT17)
Oct #1	0	0	0	0	0	0	0	0	0	0	0	0	0	0.0		0-0
<b>Oct #2</b>	0	0	1	0	0	0	0	0	0	0	1	0	0	0.2	0.3	0-1
Oct #3	1	0	0	1	0	0	0	0	0	0	0	0	0	0.2		0-1
Nov #1	0	0	0	0	0	1	0	2	0	0	0	0	0	0.3		0-2
Nov #2	0	1	1	1	1	3	1	0	2	0	0	3	1	1.1	1.8	0-3
Nov #3	1	0	0	1	1	0	1	0	1	0	0	0	0	0.4		0-1
Dec #1	0	0	1	1	1	0	1	3	0	1	1	0	1	0.8		0-3
<b>Dec #2</b>	1	2	0	5	0	0	1	2	2	1	3	0	0	1.4	3.4	0-5
Dec #3	2	3	1	0	1	2	1	1	2	1	1	0	1	1.3		0-3
Jan #1	4	3	4	4	2	7	4	3	4	2	1	1	4	3.3		1-7
Jan #2	1	3	5	5	3	4	1	1	6	5	1	0	2	2.9	8.8	1-6
Jan #3	3	1	6	1	4	4	1	3	1	4	0	3	1	2.6		0-6
Feb #1	5	5	5	5	4	7	9	6	3	0	3	6	3	4.8		0-9
Feb #2	1	2	3	3	6	1	4	5	2	2	1	3	<b>5</b>	2.8	9.5	1-6
Feb #3	2	1	4	2	3	1	1	1	2	1	3	2	3	1.9		1-4
March #1	1	2	2	1	3	7	4	3	4	6	6	3	<b>5</b>	3.5		1-7
March #2	2	2	5	5	2	5	3	2	3	2	2	1	3	2.8	7.8	1-5
March #3	2	1	2	0	2	2	1	0	0	3	2	2	2	1.4		0-3
April #1	5	5	4	4	2	4	4	4	3	6	4	2	0	3.9		2-6
April #2	3	1	4	3	2	2	1	3	2	1	1	3	1	2.2	7.9	1-4
April #3	5	1	4	2	2	0	1	3	1	1	2	0	1	1.8		0-5
May #1	1	1	2	3	3	1	3	1	6	8	3	5	3	3.1		1-8
May #2	5	4	3	6	6	5	4	5	3	3	3	2	3	4.1	10	2-6
May #3	1	3	2	5	2	2	2	3	5	3	4	2	4	2.8		1-5
June #1	4	3	5	4	8	2	3	5	1	5	5	5	4	4.2		1-8
June #2	8	9	6	9	9	2	7	6	9	6	5	5	3	6.8	25.9	2-9
June #3	6	7	7	10	10	8	8	8	8	10	11	13	12	8.8	20.0	6-13
June #4	8	10	2	5	5	5	12	3	3	3	5	9	10	5.8		2-12
Total	72	70	79	86	82	75	78	73	73	74	68	70	72	75	75	68-86

#### **Oral Argument - Justices**

For our purposes, the number of "questions" per argument is simply the number of times a given justice's name appears in the argument transcript in capital letters. To account for the chief justice's administrative comments – such as his call for an advocate to begin – his tally for each case has been uniformly reduced by three "questions."

Average Number of Questions Per Argument			as the Top Quest Top 3 Questione		Cases With Most Total Justice Questions		
	Average		Freq. Top 1	Freq. Top 3		Questions	
Sotomayor	23.9	Sotomayor	46%	78%	Rucho	275	
Breyer	18.8	Breyer	17%	54%	Commerce	219	
Kavanaugh	15.5	Gorsuch	14%	42%	Am. Legion	212	
Kagan	15.2	Kavanaugh	13%	35%	PDR Network	199	
Gorsuch	14.6	Roberts	6%	29%	Kaestner Tr.	174	
Roberts	13.6	Kagan	6%	39%	Rehaif	166	
Alito	13.4	Ginsburg	5%	10%	Manhattan	163	
Ginsburg	8.3	Alito	6%	35%	Cougar Den		
Thomas	0.0	Thomas	0%	0%	Davis	153	
Inomas	0.0	Thomas	070	070	Murphy	153	

Most Active Arguments							
	Argument	Number of Questions (% of all questions)					
Roberts	Dawson	33 (23%)					
Thomas	Flowers	3 (2%)					
Ginsburg	Fort Bend	34 (37%)					
Breyer	Halleck	50 (31%)					
Alito	Rucho	51 (19%)					
Sotomayor	Commerce	58 (26%)					
Kagan	Am. Legion	38 (18%)					
Gorsuch	Rehaif	43 (26%)					
Kavanaugh	Rucho	51 (19%)					

гreque	Frequency as the First Questioner								
	Frequency								
Ginsburg	24/ 58	41%							
Sotomayor	27/ 69	39%							
Roberts	9/ 69	13%							
Alito	5/ 69	7%							
Kagan	2/ 69	3%							
Breyer	1/69	1%							
Gorsuch	1/69	1%							
Thomas	0/ 69	0%							
Kavanaugh	0/ 61	0%							

Frequency of the First Questioner

#### **Oral Argument - Advocates**

Overview									
	<b>OT12</b>	<b>OT13</b>	<b>OT</b> 14	OT15	OT16	OT17	<b>OT18</b>		
Number of Different Advocates	120	121	112	117	100	113	122		
Number of Total Appearances	193	185	178	186	158	163	178		

Appearances by Advocates Who	<b>OT</b> 12	<b>OT</b> 13	<b>OT</b> 14	<b>OT</b> 15	OT16	OT17	OT18
Are from the Office of the Solicitor General	64 (33%)	61 (33%)	56 (31%)	59 (32%)	48 (30%)	48 (29%)	50 (28%)
Have experience in the Office of the Solicitor General	Not Available	85 (47%)	78 (46%)	84 (71%)	73 (48%)	71 (65%)	86 (48%)
Have argued at least twice during the Term	104 (54%)	96 (52%)	104 (58%)	109 (59%)	94 (59%)	77 (47%)	87 (49%)
Are "expert" Supreme Court litigators*	137 (71%)	131 (71%)	116 (66%)	136 (74%)	115 (74%)	89 (56%)	123 (69%)
Are based in Washington, D.C.**	125 (65%)	119 (64%)	101 (57%)	122 (66%)	97 (61%)	97 (60%)	109 (61%)
Are female	33 (17%)	28 (15%)	34 (19%)	32 (18%)	33 (21%)	19 (12%)	30 (17%)
Are female and not from the Office of the Solicitor General***	17 (13%)	11 (9%)	17 (14%)	13 (10%)	15 (14%)	10 (9%)	21 (12%)

Most Popular Advocate Origins							
State	Total						
Washington, D.C.	109						
California	12						
New York	10						
Texas	8						

Most Popular Supreme Court Clerkships								
Clerkship Appearances Advocates								
Antonin Scalia	26	11						
John G. Roberts	15	9						
Stephen Breyer	10	7						
Ruth Bader Ginsburg	7	4						

Most ]	Popular Law S	Schools
Law School	Appearances	Advocates
Harvard	34	24
Yale	32	18
Chicago	15	7
Stanford	9	5
Michigan	8	5

<sup>\*</sup> We adopt Richard Lazarus' definition of an "expert" Supreme Court litigator: one who has argued five or more times before the Supreme Court or works in an office where lawyers have collectively argued more than 10 times. See Richard J. Lazarus, "Advocacy Matters Before and Within the Supreme Court: Transforming the Court by Transforming the Bar," 97 Geo. L.J. 1487, 1490 n.17 (2008).

<sup>\*\*</sup> An advocate's "origin" is simply the state of origin listed for that lawyer on the court's monthly hearing lists. If attorneys from the Office of the Solicitor General are omitted, lawyers based in Washington, D.C., appeared 59 times during OT18.

<sup>\*\*\*</sup> The percentage figures for this category omit all advocates from the Office of the Solicitor General as a percentage of all men or women arguing from positions other than those within the Office of the Solicitor General.

### **Oral Argument - Advocates**

			Advocates Who Have Argue	d Two or More Cas	ses During OT18		
Name	Арр ОТ18	All Time	Position	Law School	Supreme Court Clerkship	U.S. Solicitor General Experience	Gender
David C. Frederick	5	55	Kellogg, Hansen, Todd, Figel & Frederick PLLC	Texas	Byron White	Assistant to the Solicitor General	Male
Jeffrey B. Wall	5	21	Principal Deputy Solicitor General	Chicago	Clarence Thomas	Assistant to the Solicitor General	Male
Noel J. Francisco	5	11	Solicitor General	Chicago	Antonin Scalia	Solicitor General	Male
Paul D. Clement	4	96	Kirkland & Ellis LLP	Harvard	Antonin Scalia	Solicitor General	Male
Edwin S. Kneedler	4	142	Deputy Solicitor General	Virginia	None	Deputy Solicitor General	Male
Kannon K. Shanmugam	4	27	Williams & Connolly LLP*	Harvard	Antonin Scalia	Assistant to the Solicitor General	Male
Malcolm L. Stewart	4	83	Deputy Solicitor General	Yale	Harry Blackmun	Deputy Solicitor General	Male
Daniel L. Geyser	4	8	Geyser PC	Harvard	None	None	Male
Shay Dvoretzky	3	10	Jones Day LLP	Yale	Antonin Scalia	None	Male
Eric J. Feigin	3	21	Assistant to the Solicitor General	Stanford	Stephen Breyer	Assistant to the Solicitor General	Male
Jeffrey L. Fisher	3	38	Stanford Supreme Court Clinic	Michigan	John Paul Stevens	None	Male
Allon Kedem	3	11	Assistant to the Solicitor General	Yale	Elena Kagan	Assistant to the Solicitor General	Male
Zachary D. Tripp	3	11	Assistant to the Solicitor General	Columbia	Ruth Bader Ginsburg	Assistant to the Solicitor General	Male
Anthony A. Yang	3	29	Assistant to the Solicitor General	Yale	None	Assistant to the Solicitor General	Male
Jonathan C. Bond	3	4	Assistant to the Solicitor General	George Washington	Antonin Scalia	Assistant to the Solicitor General	Male
Lisa S. Blatt	2	37	Arnold & Porter Kaye Scholer LLP*	Texas	None	Assistant to the Solicitor General	Female
Theodore J. Boutrous Jr.	2	4	Gibson, Dunn & Crutcher LLP	San Diego	None	None	Male
Paul W. Hughes	2	5	Mayer Brown LLP*	Yale	None	None	Male
Neal K. Katyal	2	39	Hogan Lovells LLP	Yale	Stephen Breyer	Acting Solicitor General	Male
Rachel P. Kovner	2	13	Assistant to the Solicitor General	Stanford	Antonin Scalia	Assistant to the Solicitor General	Female
Ann O'Connell Adams	2	21	Assistant to the Solicitor General*	George Washington	William Rehnquist	Assistant to the Solicitor General	Female
Carter G. Phillips	2	87	Sidley Austin LLP	Northwestern	Warren Burger	Assistant to the Solicitor General	Male
Andrew J. Pincus	2	29	Mayer Brown LLP	Columbia	None	Assistant to the Solicitor General	Male
Seth P. Waxman	2	82	WilmerHale LLP	Yale	None	Solicitor General	Male
Michael B. Kimberly	2	5	Mayer Brown LLP*	Yale	None	None	Male
Christopher G. Michel	2	3	Assistant to the Solicitor General	Yale	John G. Roberts	Assistant to the Solicitor General	Male
Erica L. Ross	2	3	Assistant to the Solicitor General	Stanford	Elena Kagan	Assistant to the Solicitor General	Female
Jonathan Ellis	2	3	Assistant to the Solicitor General	Pennsylvania	John G. Roberts	Assistant to the Solicitor General	Male
Michael R. Huston	2	3	Assistant to the Solicitor General	Michigan	John G. Roberts	Assistant to the Solicitor General	Male
Morgan Ratner	2	3	Assistant to the Solicitor General	Harvard	John G. Roberts	Assistant to the Solicitor General	Female
Toby J. Heytens	2	9	Solicitor General of Virginia	Virginia	Ruth Bader Ginsburg	Assistant to the Solicitor General	Male
Total: 30							

\*Since their last oral arguments so far this term, these attorneys have moved to new positions.

Cases are sorted by date of decision. Dissenting justices are shaded in gray and the author of the majority opinion is highlighted in red.

Case Name	Decided	Vote	Author	Sotomayor	Ginsburg	Kagan	Breyer	Roberts	Kavanaugh	Gorsuch	Alito	Thomas
Mount Lemmon Fire District v. Guido	November 6, 2018	8-0	Ginsburg			1	- Contraction			E		
Weyerhaeuser v. U.S. Fish and Wildlife Service	November 27, 2018	8-0	Roberts			1	-	9		t		
United States v. Stitt	December 10, 2018	9-0	Breyer		S.	1		9	E.	T		
Escondido v. Emmons	January 7, 2019	9-0	Per Curiam			1	- Carl		(Fab)	E		
Shoop v. Hill	January 7, 2019	9-0	Per Curiam			0	No.	ø	(File)	F	0	
Culbertson v. Berryhill	January 8, 2019	9-0	Thomas			1			-			
Henry Schein v. Archer and White Sales	January 8, 2019	9-0	Kavanaugh		<b>X</b>	0	-	9		F		
Stokeling v. United States	January 15, 2019	5-4	Thomas		<b>A</b>			9	H	T		

Case Name	Decided	Vote	Author	Sotomayor Gin	nsburg Kagan	Breyer	Roberts	Kavanaugh	Gorsuch	Alito	Thomas
New Prime v. Oliveira	January 15, 2019	8-0	Gorsuch	0	8	- Contraction of the second se	9		Æ		
Helsinn Healthcare v. Teva Pharmaceuticals	January 22, 2019	9-0	Thomas		<b>R</b>	- Carl	ø	-	1		
Moore v. Texas	February 19, 2019	6-3	Per Curiam		<b>1</b>	- Contraction of the second se	Ş	E.	P		
Timbs v. Indiana	February 20, 2019	9-0	Ginsburg		<b>X</b>	100	<b>B</b>	(H)	t		
Dawson v. Steager	February 20, 2019	9-0	Gorsuch		8	-	9	E.	(F)		
Yovino v. Rizo	February 25, 2019	9-0	Per Curiam				9	-	(r		
Nutraceutical v. Lambert	February 26, 2019	9-0	Sotomayor				9	B	T		
Jam v. International Finance Corp.	February 27, 2019	7-1	Roberts						T		

(continued)

Case Name	Decided	Vote	Author	Sotomayor	Ginsburg	Kagan	Breyer	Roberts	Kavanaugh	Gorsuch	Alito	Thomas
Garza v. Idaho	February 27, 2019	6-3	Sotomayor		×.	0	Ser.	Ş	(H)	25		
Madison v. Alabama	February 27, 2019	5-3	Kagan		Į,			9		2	(Ç	
Fourth Estate Public Benefit Corp. v. Wall-Street.com	March 4, 2019	9-0	Ginsburg			1	-		E	t		
BNSF Railway v. Loos	March 4, 2019	7-2	Ginsburg			1	-	9	H	T		
Rimini Street Inc. v. Oracle USA Inc.	March 4, 2019	9-0	Kavanaugh					Ø		E		
Washington Department of Licensing v. Cougar Den	March 19, 2019	5-4	Breyer		<b>S</b>	1		9		Ŧ		
Nielsen v. Preap	March 19, 2019	5-4	Alito	•	Ś		<b>J</b>	ø	B	r		
Air & Liquid Systems v. Devries	March 19, 2019	6-3	Kavanaugh					6		2		

Case Name	Decided	Vote	Author	Sotomayor	Ginsburg	Kagan	Breyer	Roberts	Kavanaugh	Gorsuch	Alito	Thomas
Obduskey v. McCarthy & Holthus LLP	March 20, 2019	9-0	Breyer		×.	1		9	1	T		
Frank v. Gaos	March 20, 2019	8-1	Per Curiam			1		<b>B</b>	F	E		
Sudan v. Harrison	March 26, 2019	8-1	Alito		<b>S</b>	1	Se la	9	F	t		
Sturgeon v. Frost	March 26, 2019	9-0	Kagan		S.			9	E	E		
Lorenzo v. Securities Exchange Commission	March 27, 2019	6-2	Breyer		×	1		9		E		
Biestek v. Berryhill	April 1, 2019	6-3	Kagan		S.			Ş	F	E		
Bucklew v. Precythe	April 1, 2019	5-4	Gorsuch		S.		-tes	9	F	F	Q	
Lamps Plus v. Varela	April 24, 2019	5-4	Roberts		-		S.	9	E	T	0	

Case Name	Decided	Vote	Author	Sotomayor	Ginsburg	Kagan	Breyer	Roberts	Kavanaugh	Gorsuch	Alito	Thomas
Thacker v. Tennessee Valley Authority	April 29, 2019	9-0	Kagan					Ş	(H)	T		
California Franchise Tax Board v. Hyatt	May 13, 2019	5-4	Thomas		Ś		Br	9	E	T		
Cochise Consultancy v. United States ex rel. Hunt	May 13, 2019	9-0	Thomas				- Contraction of the second se		E	E		
Apple v. Pepper	May 13, 2019	5-4	Kavanaugh			1	T	(B)		R.		
Merck Sharp & Dohme Corp. v. Albrecht	May 20, 2019	9-0	Breyer			0	<b>N</b>	9	(F)	E		
Herrera v. Wyoming	May 20, 2019	5-4	Sotomayor			1	Ser les	9	6	F		
Mission Product Holdings Inc. v. Tempnology, LLC	May 20, 2019	8-1	Kagan				<b>N</b>	9	(H)	P		
Nieves v. Bartlett	May 28, 2019	6-3	Roberts		-	1		9	E	2	9	

Case Name	Decided	Vote	Author	Sotomayor Ginsburg	Kagan	Breyer	Roberts	Kavanaugh	Gorsuch	Alito	Thomas
Home Depot v. Jackson	May 28, 2019	5-4	Thomas			-	9	(H)	E		B
Smith v. Berryhill	May 28, 2019	9-0	Sotomayor		1		ø	(B)	t		
Box v. Planned Parenthood of Indiana and Kentucky	May 28, 2019	7-2	Per Curiam	<b>N</b>	1	S	9	H	F	(C.)	
Mont v. United States	June 3, 2019	5-4	Thomas			- Contraction	9	E	E		
Fort Bend County, Texas v. Davis	June 3, 2019	9-0	Ginsburg		1	-		- Ba	2		
Taggart v. Lorenzen	June 3, 2019	9-0	Breyer		1				h		
Azar v. Allina Health Services	June 3, 2019	7-1	Gorsuch		0	- Contraction of the second se	9				
Parker Drilling Management Services, Ltd. v. Newton	June 10, 2019	9-0	Thomas			S.	9	-	25		

(continued)

Case Name	Decided	Vote	Author	Sotomayor	Ginsburg	Kagan	Breyer	Roberts	Kavanaugh	Gorsuch	Alito	Thomas
Return Mail Inc. v. United States Postal Service	June 10, 2019	6-3	Sotomayor			8	Br	9	B	27		
Quarles v. United States	June 10, 2019	9-0	Kavanaugh					ø		27		
Virginia Uranium v. Warren	June 17, 2019	6-3	Gorsuch		<b>S</b>	1	Br	9	F	æ		
Manhattan Community Access Corp. v. Halleck	June 17, 2019	5-4	Kavanaugh		Ś		-	9		T		
Gamble v. United States	June 17, 2019	7-2	Alito		5	1	Ser.	9	E.	E		
Virginia House of Delegates v. Bethune- Hill	June 17, 2019	5-4	Ginsburg			1	- The second	9		12		
PDR Network, LLC v. Carlton & Harris Chiropractic Inc.	June 20, 2019	9-0	Breyer			1		9	B	2		
The American Legion v. American Humanist Association	June 20, 2019	7-2	Alito		S.	1		9	( de la	T		

3 10

and the second se

Case Name	Decided	Vote	Author	Sotomayor	Ginsburg	Kagan	Breyer	Roberts	Kavanaugh	Gorsuch	Alito	Thomas
McDonough v. Smith	June 20, 2019	6-3	Sotomayor						E.	E		
Gundy v. United States	June 20, 2019	5-3	Kagan				-	B		E		
Rehaif v. United States	June 21, 2019	7-2	Breyer					<b>B</b>	(H)	æ		
Flowers v. Mississippi	June 21, 2019	7-2	Kavanaugh			1	- Contraction	Ş		E		
Knick v. Township of Scott, Pennsylvania	June 21, 2019	5-4	Roberts		Ż		- Cel	9	F	F		
North Carolina Department of Revenue v. The Kimberly Rice Kaestner 1992 Family Trust	June 21, 2019	9-0	Sotomayor		<b>S</b>	1	Ser les	9	E.	E		
The Dutra Group v. Batterton	June 24, 2019	6-3	Alito		Ś	1	Test in	<b>S</b>	(FR)	F		
United States v. Davis	June 24, 2019	5-4	Gorsuch					9	E	T	•	

(continued)

Case Name	Decided	Vote	Author	Sotomayor	Ginsburg	Kagan	Breyer	Roberts	Kavanaugh	Gorsuch	Alito	Thomas
Food Marketing Institute v. Argus Leader Media	June 24, 2019	6-3	Gorsuch			1	<b>T</b>		B	27		
Iancu v. Brunetti	June 24, 2019	6-3	Kagan				- Contraction		F		0	
Tennessee Wine & Spirits Retailers Association v. Thomas	June 26, 2019	7-2	Alito			3	- Contraction	<b>S</b>	F	27		
Kisor v. Wilkie	June 26, 2019	9-0	Kagan				- Contraction		F	F	0	
United States v. Haymond	June 26, 2019	5-4	Gorsuch		<b>S</b>	0	-	9		F		
Mitchell v. Wisconsin	June 27, 2019	5-4	Alito				Test in the second seco	ø	<b>B</b>	E		
Department of Commerce v. New York	June 27, 2019	5-4	Roberts		Ś		168	Ø	5	E		
Rucho v. Common Clause	June 27, 2019	5-4	Roberts		S.		S.		G	(c)		Q

## Voting Alignment – 5-4 Cases

Cases are sorted by date of decision. Dissenting justices are shaded in gray and the author of the majority opinion is highlighted in red.

Case Name	Decided	Vote	Author	Sotomayor	Ginsburg	Kagan	Breyer	Roberts	Kavanaugh	Gorsuch	Alito	Thomas
Stokeling v. United States	January 15, 2019	5-4	Thomas	•		3	-	(D)	B	17		
Madison v. Alabama	February 27, 2019	5-3	Kagan		S.		No.			T		
Washington Department of Licensing v. Cougar Den	March 19, 2019	5-4	Breyer		<b>S</b>	1		(C)		F		
Nielsen v. Preap	March 19, 2019	5-4	Alito		Ś		-165 -	Ş	F	e.		
Bucklew v. Precythe	April 1, 2019	5-4	Gorsuch		Ś		Br	<b>S</b>	F			
Lamps Plus v. Varela	April 24, 2019	5-4	Roberts		Ś	8	By	9	E	E		
California Franchise Tax Board v. Hyatt	May 13, 2019	5-4	Thomas		<b>S</b>	8	Br		E	E		
Apple v. Pepper	May 13, 2019	5-4	Kavanaugh						E.	1		

## Voting Alignment – 5-4 Cases

Case Name	Decided	Vote	Author	Sotomayor	Ginsburg	Kagan	Breyer	Roberts	Kavanaugh	Gorsuch	Alito	Thomas
Herrera v. Wyoming	May 20, 2019	5-4	Sotomayor		,	1	-	E.	(H)	T		
Home Depot v. Jackson	May 28, 2019	5-4	Thomas			1		9		B		B
Mont v. United States	June 3, 2019	5-4	Thomas				- Contraction	9	H	25		
Manhattan Community Access Corp. v. Halleck	June 17, 2019	5-4	Kavanaugh		S.		-	9	(B)	R		
Virginia House of Delegates v. Bethune- Hill	June 17, 2019	5-4	Ginsburg			1	By	3		R		
Gundy v. United States	June 20, 2019	5-3	Kagan		S.		See.	ST.		E		
Knick v. Township of Scott, Pennsylvania	June 21, 2019	5-4	Roberts		Ś		-Tel	ø	F	T		
United States v. Davis	June 24, 2019	5-4	Gorsuch						ET.)	1	123	

## Voting Alignment – 5-4 Cases

(continued)

Case Name	Decided	Vote	Author	Sotomayor	Ginsburg	Kagan	Breyer	Roberts	Kavanaugh	Gorsuch	Alito	Thomas
United States v. Haymond	June 26, 2019	5-4	Gorsuch			1	-	(B)		T		
Mitchell v. Wisconsin	June 27, 2019	5-4	Alito			8	-	9	B	2		
Department of Commerce v. New York	June 27, 2019	5-4	Roberts		Ż		- Contraction of the second se	Ø	F	27		
Rucho v. Common Clause	June 27, 2019	5-4	Roberts					9	E	T		